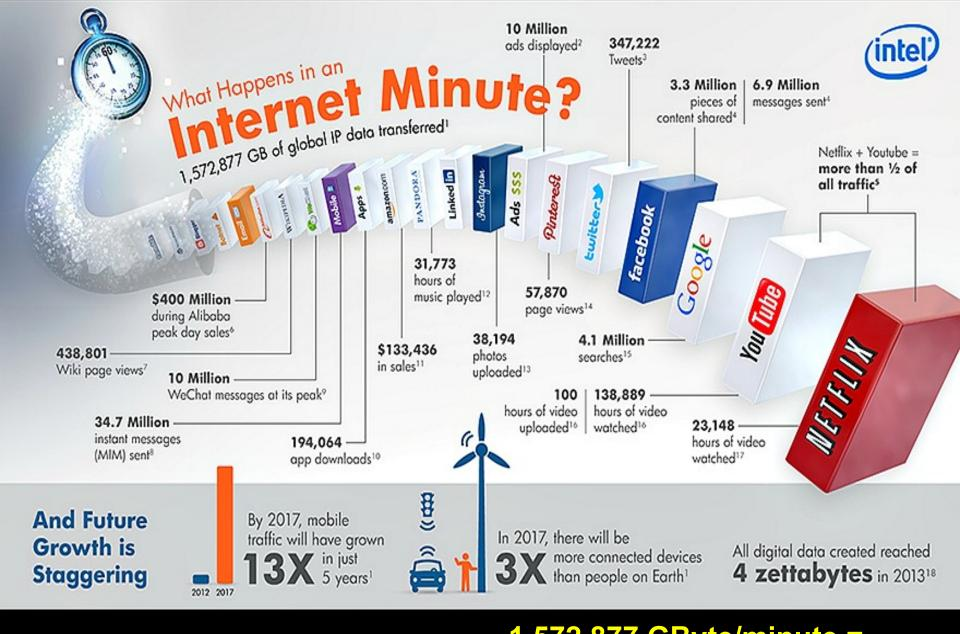
The Internet Still Works. Amazing!

Cees de Laat System & Network Engineering University of Amsterdam

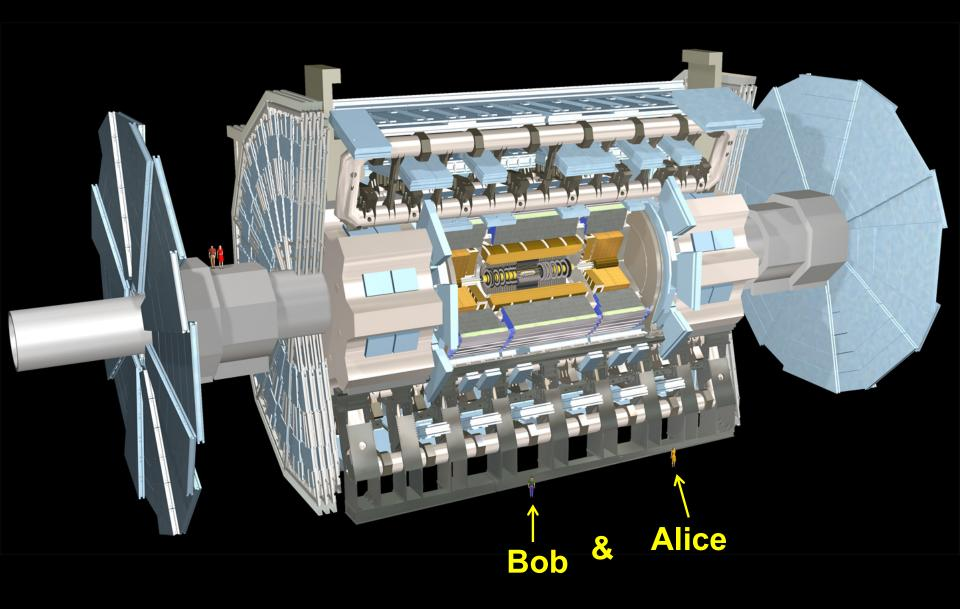


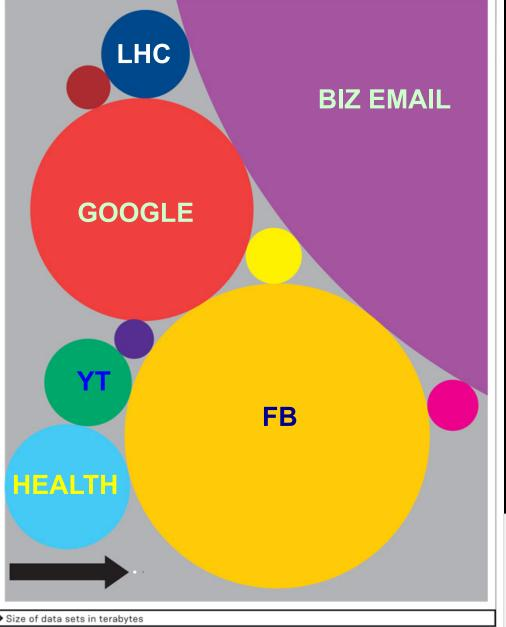




1,572,877 GByte/minute = (8*1,572,877*10^9/60 bit/s)/(10*10^12 bit/s per fiber) = 21 fibers with each about 100 * 100 Gb/s channels

ATLAS detector @ CERN Geneve



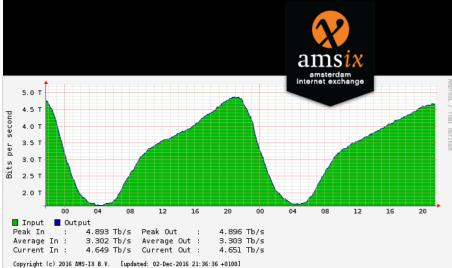


There is always a bigger fish



3,2 Tbit/s





The Internet


- Developed between 1960's and 1980's
- Started out as series of experiments between a few hosts
- Lots of very very rough consensuses
- Spread exploded in the 1990's because of browsers
- Since the 1990's it is only patching because of installed base
- It seems to work, so it is used for ever more purposes
- About 4 Billion (Miljard) people online
- Now already essential for daily life
- HOWEVER:

HOWEVER:

- Developed between 1960's and 1980's
 - With technical limitations of those days
- Started out as series of experiments between a few hosts
 - Everybody trusted each other, buddies
- Lots of very very rough consensuses
 - Not invented here, political power, commercial pressure
- Spread exploded in the 1990's because of browsers
 - DNS and WWW made it usable for non scientists
- Since the 1990's it is only patching because of installed base
 - IPv6 std in mid to end 90's, scrambling with NAT, loc/ident
- It seems to work, so it is used for ever more purposes
 - Entertainment, newspapers, IOT, phone calls, business
- About 4 Billion (Miljard) people online
 - Ran out off addresses
- Now already essential for daily life
 - Talking with government, industry, services providers
- So?

... more data!

Trends in Networking







... more realtime!

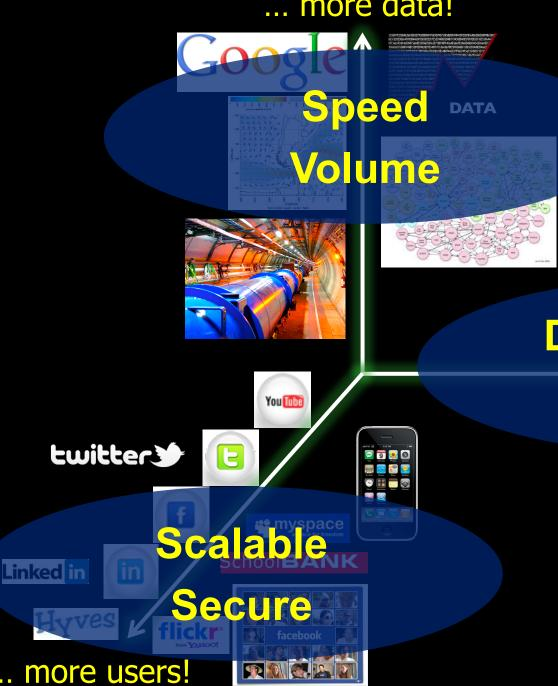






... more data!

Trends in Networking





Real-timere realtime!






From King's Dutch Academy of Sciences The Dutch Research Agenda

"Information technology (IT) now permeates all aspects of public, commercial, social, and personal life. bank cards, satnav, and weather radar... IT has become completely indispensable."

"But to guarantee the reliability and quality of constantly bigger and more complicated IT, we will need to find answers to some fundamental questions!"



Reduction of Complexity by Integration

By combining services such as telephony, television, data, and computing capacity within a single network, we can cut down on complexity, energy consumption and maintenance.

- How can we describe and analyze complex information systems effectively?
- How can we specify and measure the quality and reliability of a system?
- How can we combine various different systems?
- How can we design systems in which separate processors can co-operate efficiently via mutual network connections within a much larger whole?
- Can we design information systems that can diagnose their own
 - malfunctions and perhaps even repair them?
- How can we specify, predict, and measure system performance as effectively as possible?



Supers & Cloud

- Science computing dwarfed by Cloud
- Sweet point between general computing (cloud) and Mission computing
- In 5 to 10 years science computers may be hard to defend
- Cloud providers
 - Economy of scale
 - 24 * 7 operations

- So who has the world's largest data center? We've seen a lot of huge data centers in our travels, and have identified 10 that we believe are the largest found anywhere. These data fortresses range between 400,000 and 1.1 million square feet.
- Big buying power -> define what the market delivers
- Logistics
- but no knowledge on Science algorithms
- − → Software as a Service!
- → Learn to map algorithms to cloud!



Moore's and Kryders Law

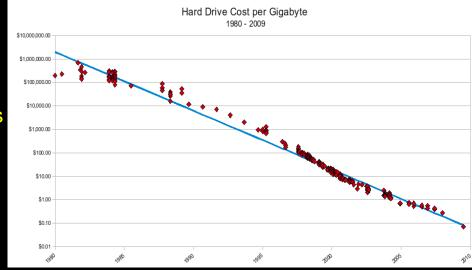
This omnipresence of IT makes us not only strong but also vulnerable.

A virus, a hacker, or a system failure can instantly send digital

shockwaves around the world.

The hardware and software that allow all our systems to operate is becoming bigger and more complex all the time, and the capacity of networks and data storage is increasing by leaps and bounds.





We will soon reach the limits of what is currently feasible and controllable.



THE WALL STREET JOURNAL.

Home World U.S. Politics Economy Business Tech Markets Opinion Arts Life Re

Amazon Uses
Trucks to Drive Data
Faster



PERSONAL TECHNOLOGY
The CableCutting Dream Is
Kind ...



Altice Plans Fiber
Upgrade That Could
Leave Rivals in the
Dust



 Netflix Now Lets You Download, But Many Top Shows Are Off Limits

Amazon Uses Trucks to Drive Data Faster

Cloud-computing unit, Amazon Web Services, unveils new offerings at annual conference in Las Vegas



Amazon unveiled the 'Snowmobile' service on Wednesday in Las Vegas, PHOTO: AMAZON WEB SERVICES

By JAY GREENE By LAURA STEVENS

Updated Nov. 30, 2016 7:19 p.m. ET

LAS VEGAS—In Amazon Web Services, Amazon.com Inc. has built one of the most powerful computing networks in the world, on pace to post more than \$12 billion in revenue this year.

But the retail giant on Wednesday proposed a surprising way to move data from large corporate customers' data centers to its public cloud-computing operation: by truck.

Networks can move massive amounts of data only so fast. Trucks, it turns out, can move it faster.

The tractor-trailer hauls a massive storage device, dubbed Snowmobile, in the form of a 45-foot shipping container that holds 100 petabytes of data. A petabyte is about 1 million

Out

What Ar Clothes

Opinion

The company, however, isn't promising lightning speed. Ten Snowmobiles would reduce the time it takes to move an exabyte from on-premises storage to Amazon's cloud to a little less than six months, from about 26 years using a high-speed internet connection, by the company's calculations.

Most Popular

- U.S. to Fo Least \$10 Student I Coming Y
- Opinion: Trump's Pick Scar

4 COMMENTS

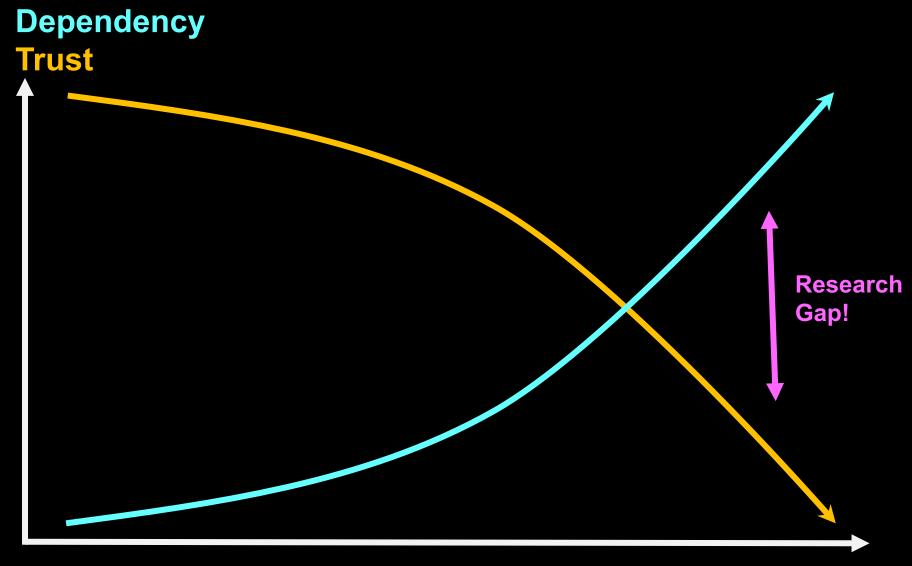
- 3. Trump's His Busin Draws Qu
- 4. Creator of Mac Dies
- 5. Trump's Choice S

1 fiber does about 16 Tbit/s = 2 Tbyte/s

Trucks of Tapes

- \Rightarrow 500000 s/ExaByte
- ⇒ One week/ExaByte Or stick Joe and Harvey in a RV for 2 months.

Fading Trust in Internet



Technical developments

- ~1999: Dark Fiber, TELCO's out of the way
 - Multi Layer services, open infrastructure, unbundling
- ~2002: High Speed Networking
 - 100's of Gbit/s transport protocols
- ~2004: AAA and GRID
 - Cross domain resource reservation
- ~2008: Software defined Networking
 - Separation of control and forwarding plane
- ~2010: Clouds
 - Infra as a service, slices
- ~2012: Overlay networks
 - Fed4Fire, GENI, PlanetLab
- 2015: Internet of Things
 - Smart Cities, personal Health,

Back to Internet

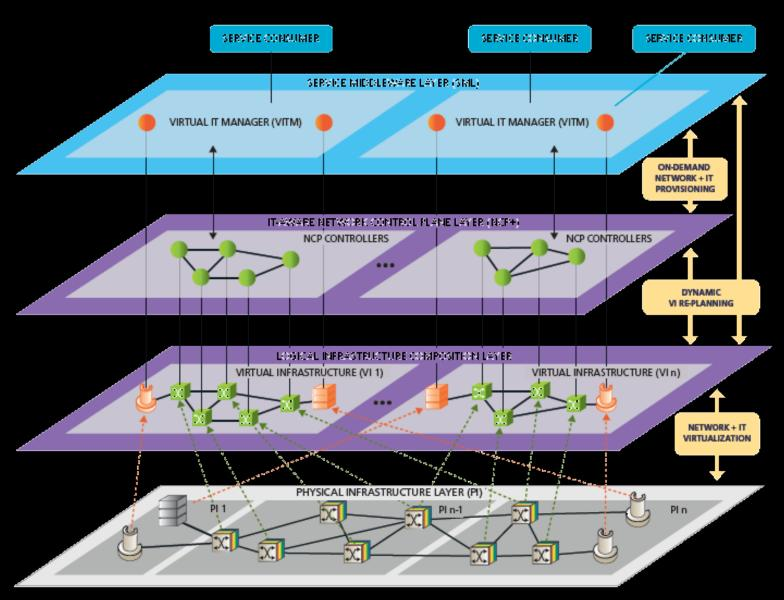
2006: Raj Jain, Washington univ in Saint Louis MO

Internet 3.0: Ten Problems with Current Internet Architecture and Solutions for the Next Generation

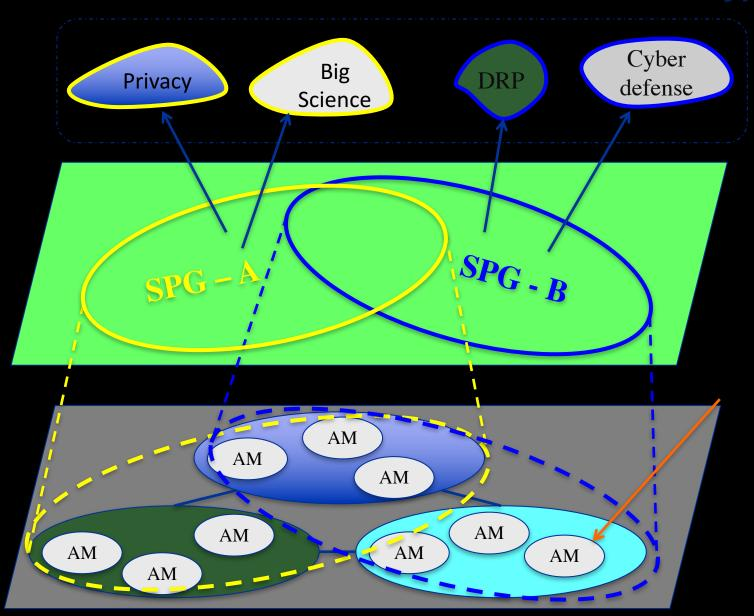
http://www.cse.wustl.edu/~jain/papers/ftp/gina.pdf

IV. TOP TEN FEATURES REQUIRED IN THE NEXT GENERATION INTERNET ARCHITECTURE

- 1. Energy Efficient Communication
- 2. Separation of Identity and Address
- 3. Location Awareness
- 4. Explicit Support for Client-Server Traffic and Distributed Services
- 5. Person-to-Person Communication
- 6. Security
- 7. Control, Management, and Data Plane separation
- 8. Isolation
- 9. Symmetric/Asymmetric Protocols
- 10. Quality of Service



Envisioned role of the SPG: define slice archetypes?



ExoGeni

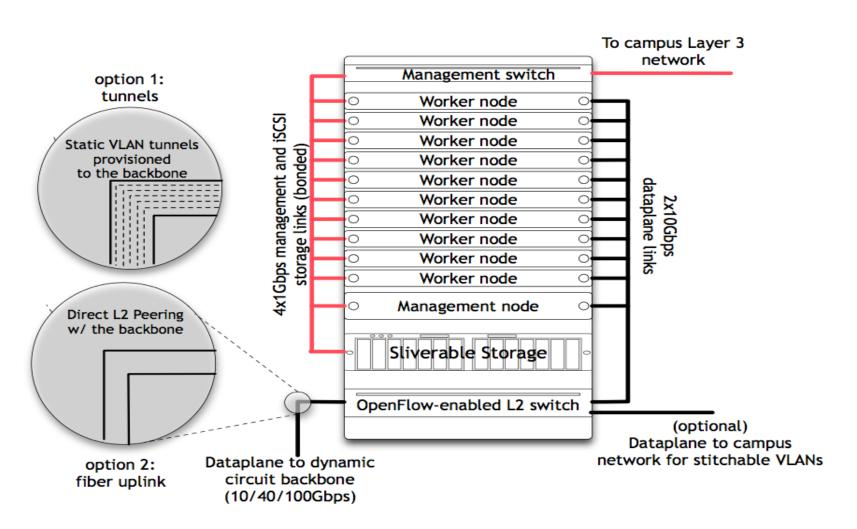
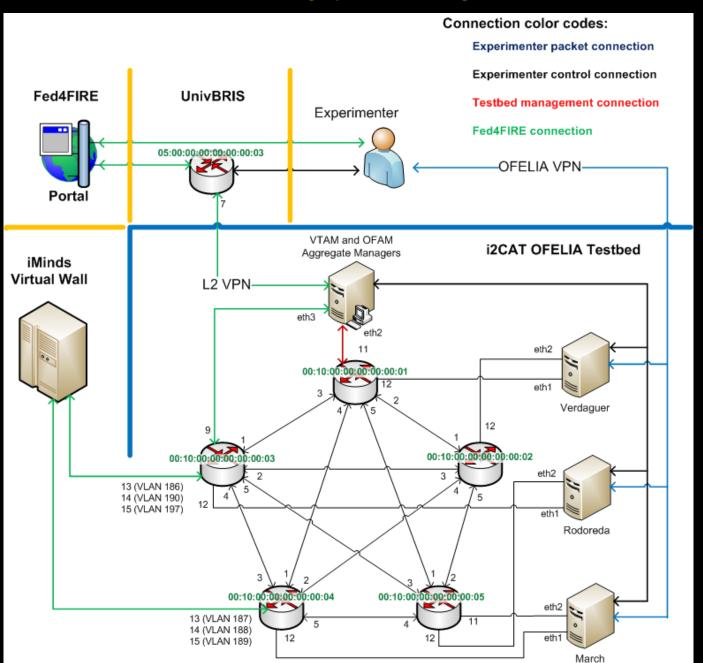
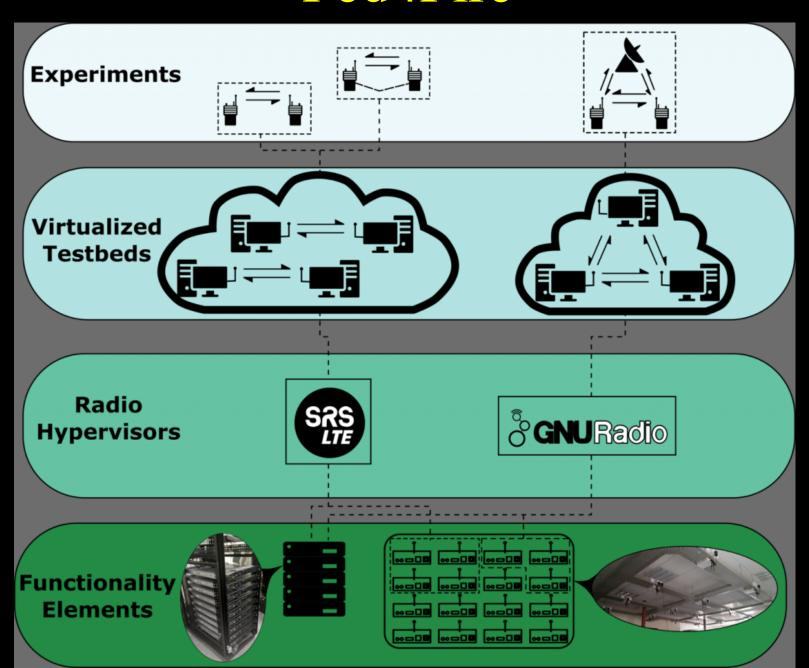


Fig. 1.2. Structure of an ExoGENI site rack for the initial deployment. Each rack has low-bandwidth IP connectivity for management and a high-bandwidth hybrid OpenFlow switch for the slice dataplanes. The site ORCA server controls L2 dataplane connections among local nodes and external circuits.

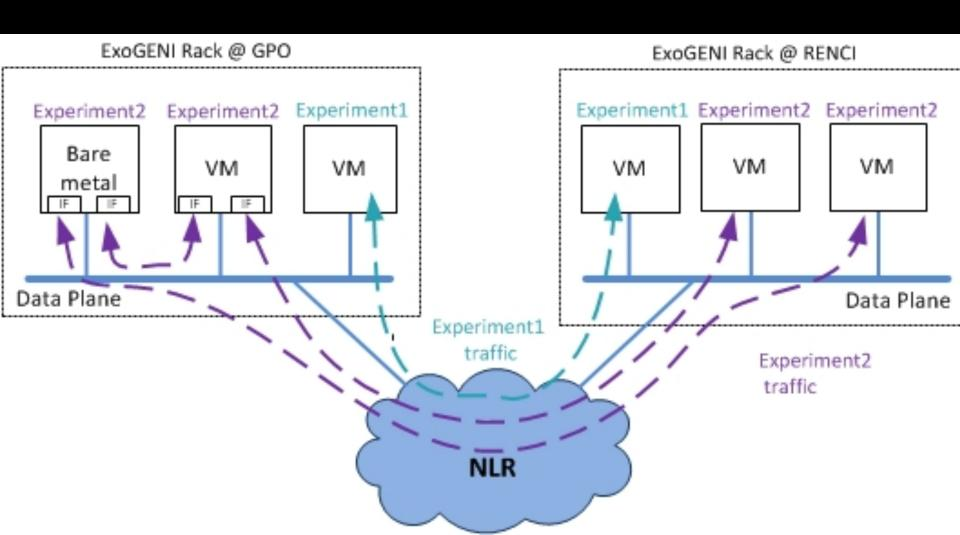
Fed4Fire



Fed4Fire

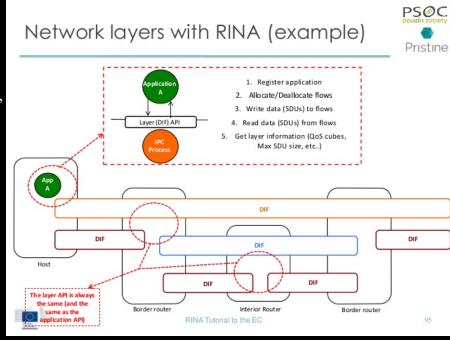


Fed4Fire



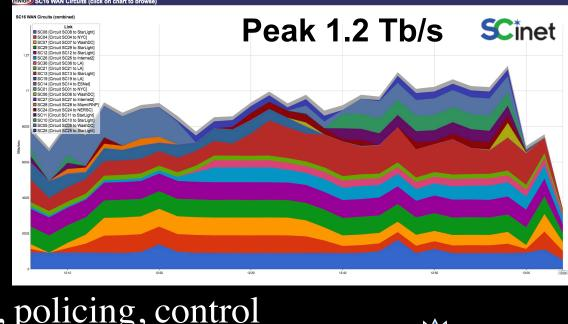
Some developments: RINA

- Recursive InterNetwork Architecture (RINA)
 - Recursive InterNetwork Architecture (RINA) is a computer network architecture that unifies distributed computing and telecommunications.
 - RINA's fundamental principle is that computer networking is just Inter-Process
 Communication or IPC. RINA reconstructs the overall structure of the Internet, forming
 a model that comprises a single repeating layer, the DIF (Distributed IPC Facility),
 which is the minimal set of components required to allow distributed IPC between
 application processes.
 - RINA inherently supports
 - mobility, multi-homing and Quality of Service without the need for extra mechanisms,
 - provides a secure and programmable environment,
 - motivates for a more competitive marketplace,
 - and allows for a seamless adoption.



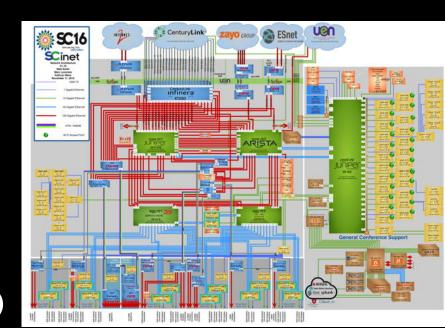
Learned from Scinet & INDIS

- 2013 2016
 - SDN
 - Security
 - Traffic management, policing, control
 - Hybrid optical ring approach to reach Tb/s

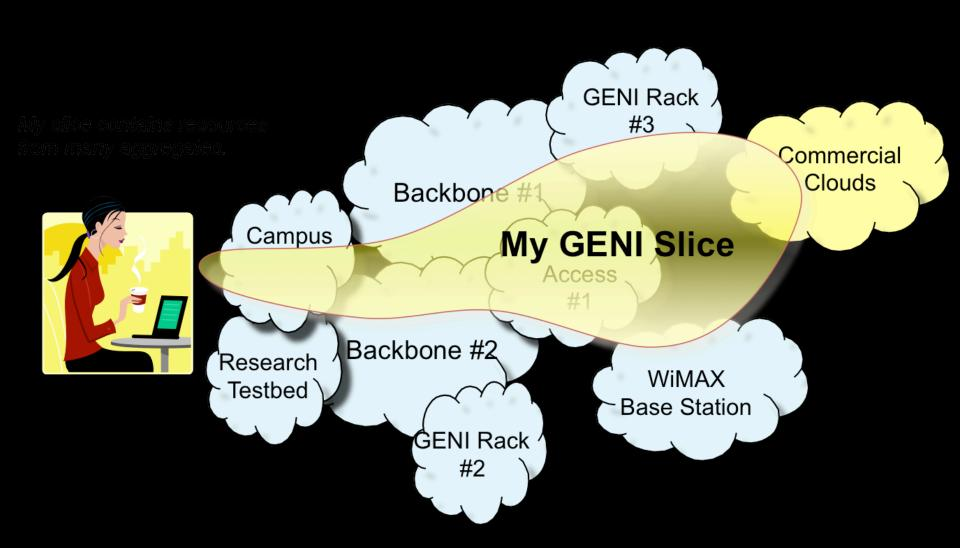




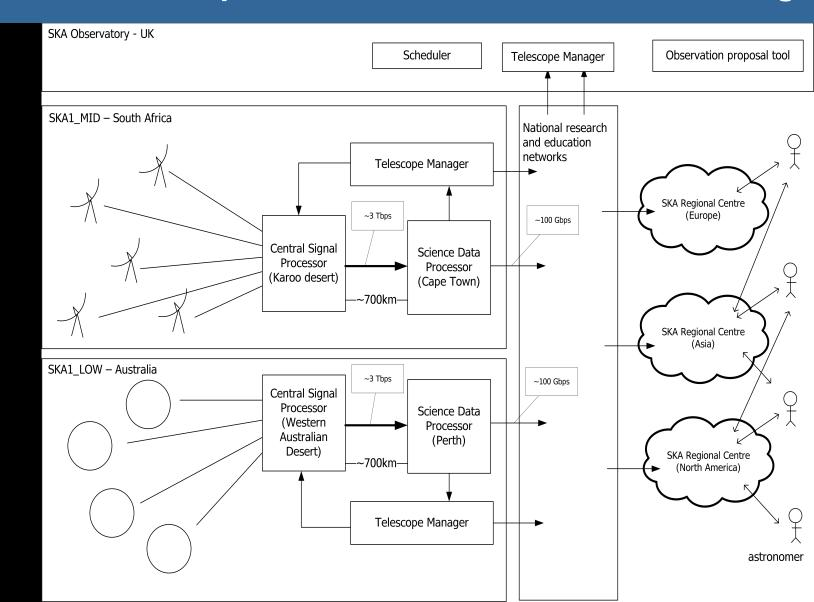
- NFV
- SDX
- DTN @ core →petabyte email network
- Data abstractions (e.g. NDN)



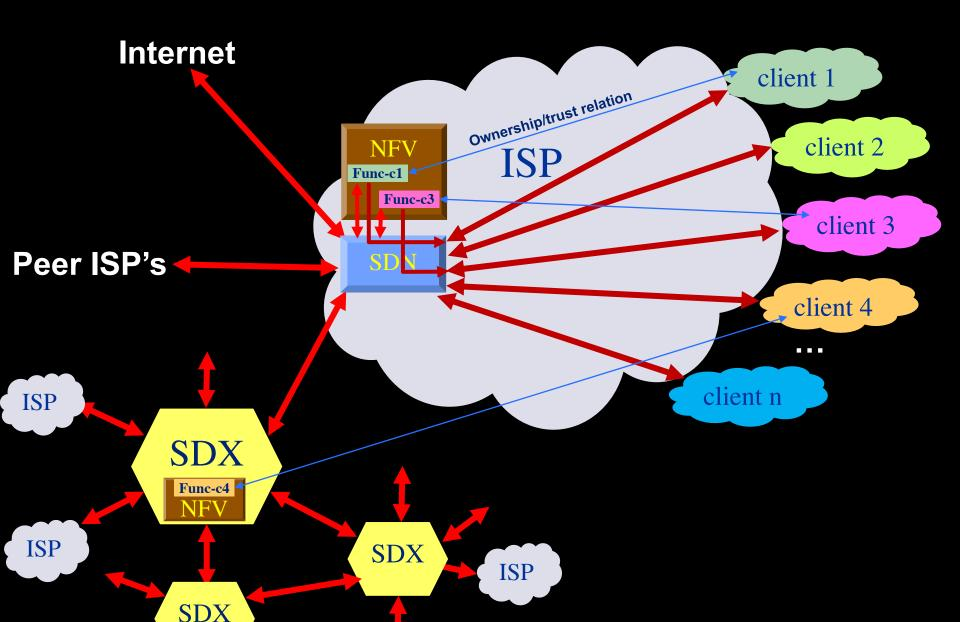
Some developments: GENI



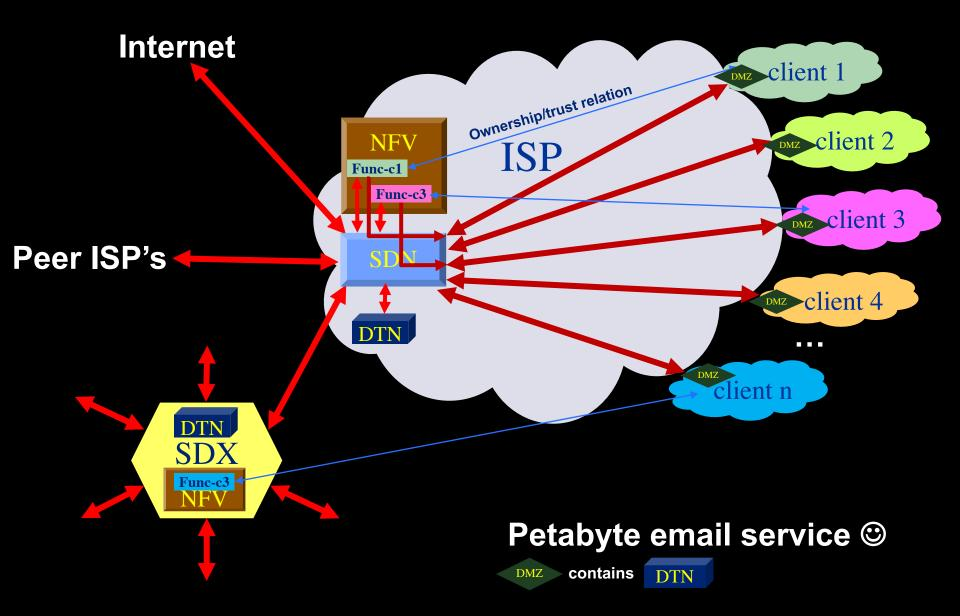
SKA: Depending on analysis load & physics mode they want to investigate to use SDN in real time to direct bursts of data to different compute resources and do load balancing.



NFV & Security upstream

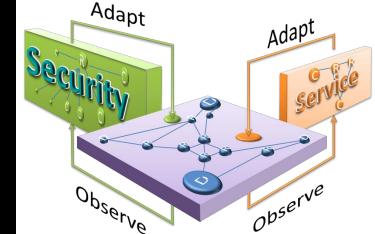


Networks of ScienceDMZ's & SDX's



Cyber security program

Research goal is to obtain the knowledge to create ICT systems that:

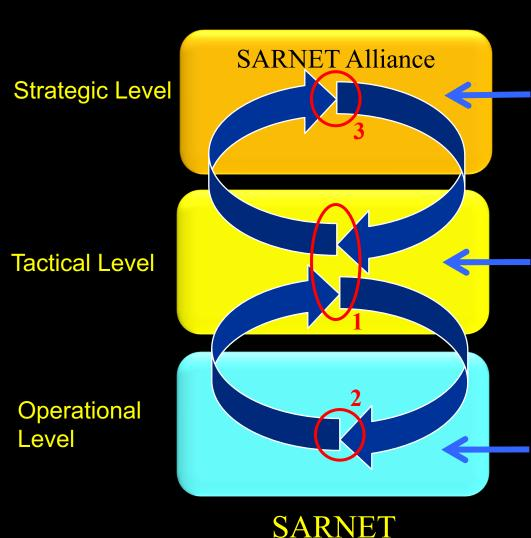


- model their state (situation)
- discover by observations and reasoning if and how an attack is developing and calculate the associated risks
- have the knowledge to calculate the effect of counter measures on states and their risks
- choose and execute one.

In short, we research the concept of networked computer infrastructures exhibiting SAR: Security Autonomous Response.

Context & Goal

Security Autonomous Response NETwork Research



Ameneh Deljoo (PhD):

Why create SARNET Alliances?
Model (3) autonomous SARNET
behaviors to identify risk and benefits
for SARNET stakeholders

Gleb Polevoy (PD):

Determine best defense scenario against cyberattacks deploying SARNET functions (1) based on security state and KPI information (2).

Ralph Koning (PhD) Ben de Graaff (SP):

1. Design functionalities needed to operate a SARNET using SDN/NFV 2: deliver security state and KPI information (e.g cost).







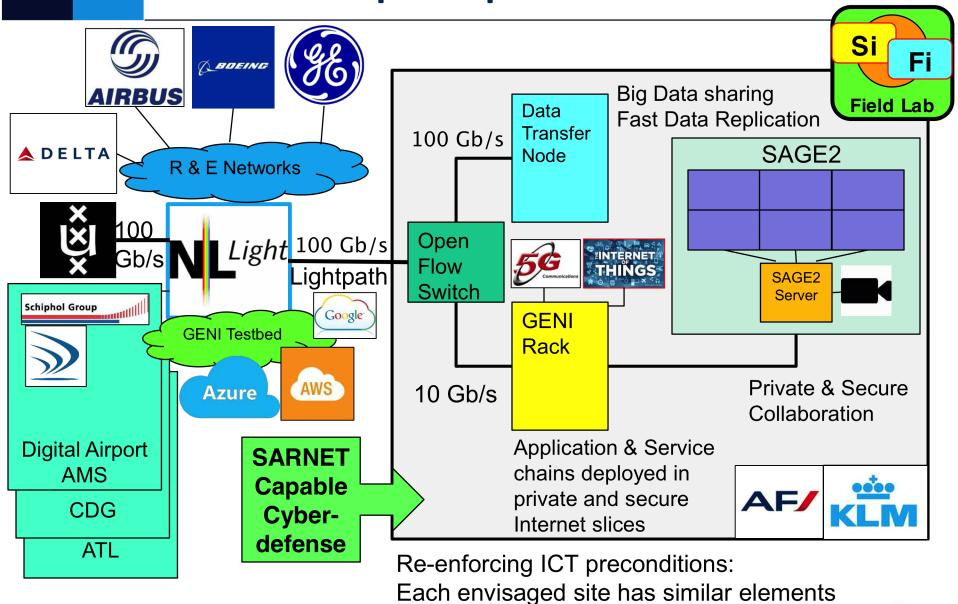






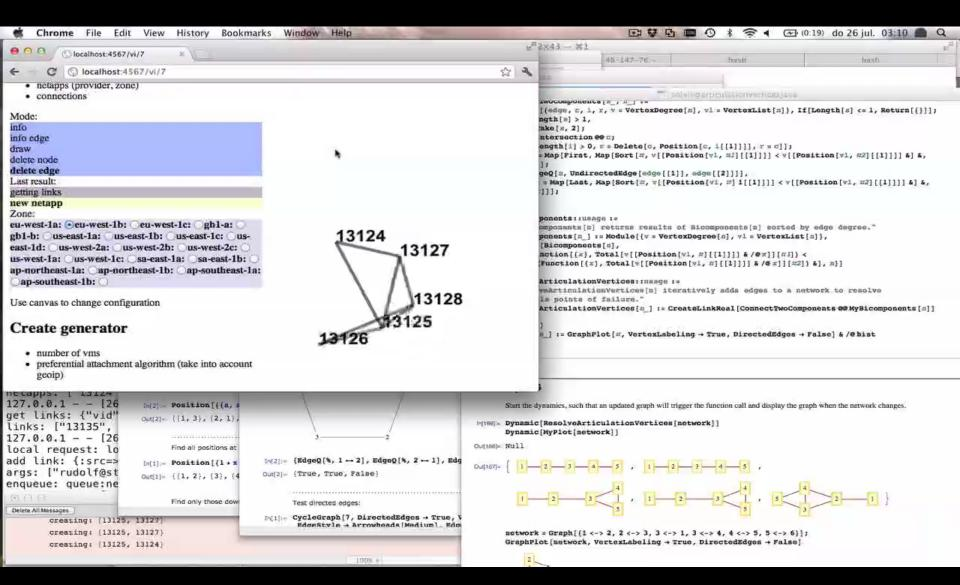


Ambition to put capabilities into fieldlab



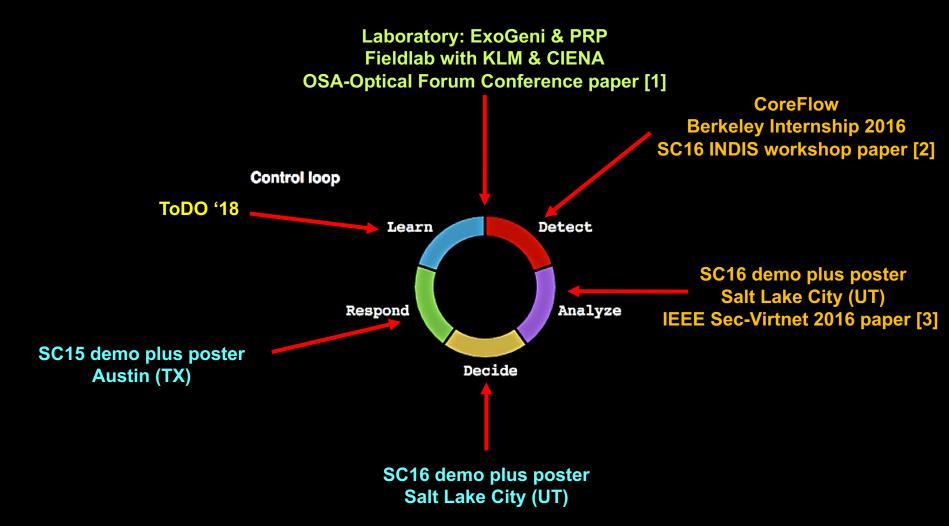


Basic operating system loop





Status SARNET Operational Level



- 1. Paper: R. Koning, A. Deljoo, S. Trajanovski, B. de Graaff, P. Grosso, L. Gommans, T. van Engers, F. Fransen, R. Meijer, R. Wilson, and C. de Laat, "Enabling E-Science Applications with Dynamic Optical Networks: Secure Autonomous Response Networks", OSA Optical Fiber Communication Conference and Exposition, 19-23 March 2017, Los Angeles, California.
- 2. Paper: Ralph Koning, Nick Buraglio, Cees de Laat, Paola Grosso, "CoreFlow: Enriching Bro security events using network traffic monitoring data", SC16 Salt Lake City, INDIS workshop, Nov 13, 2016.
- 3. Paper: Ralph Koning, Ben de Graaff, Cees de Laat, Robert Meijer, Paola Grosso, "Analysis of Software Defined Networking defences against Distributed Denial of Service attacks", The IEEE International Workshop on Security in Virtualized Networks (Sec-VirtNet 2016) at the 2nd IEEE International Conference on Network Softwarization (NetSoft 2016), Seoul Korea, June 10, 2016.

SC16 DEMO SARNET Operational Level



SARNET demo

Control loop delay:



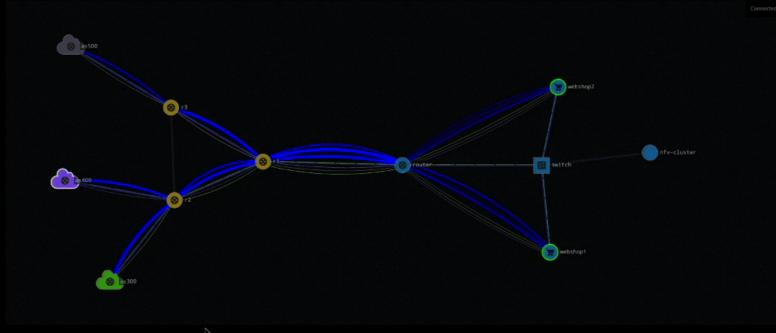
By using SDN and containerized NFV, the SARNET agent can resolve network and application level attacks.

From this screen, you can choose your attack and see the defensive response.

Traffic layers

Toggle the visibility of the traffic layers:

Physical links Traffic flows



Choose your attack

Start a Distributed Denial of Service attack from all upstream ISP networks:

UDP DDoS

Start a specific attack originating from one of the upstream ISP networks:

Origin: e2.edge2.as400

CPU utilization Password attack

Normal operation

Object information

e2.edge2.as400

compute#specificCE exogeni#XOSmall ec2#woxxerNopeID uva-nl-w1 REQUEST#HASRESERVAT... request#Active

COMPUTE#biskimage 1e81f761-db3b-4e3b-8ae3-2b4f60da0185#img-router

REQUEST#INDOMAIN uvanlvmsite.rdf#uvanlvmsite/Domain/vm

сры-рст 22

Link load

SC16 DEMO SARNET Operational Level



SARNET demo

Control loop delay:



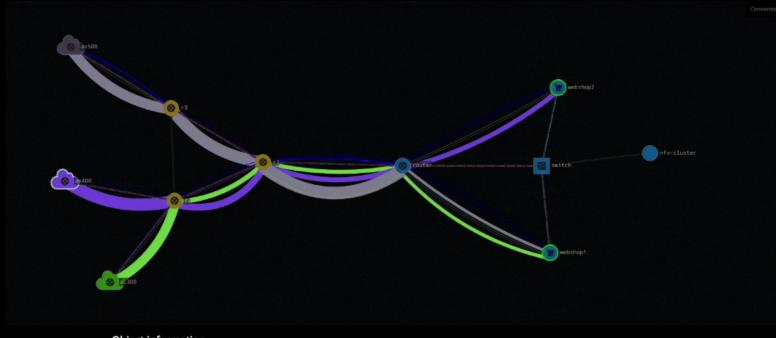
By using SDN and containerized NFV, the SARNET agent can resolve network and application level attacks.

From this screen, you can choose your attack and see the defensive response.

Traffic layers

Toggle the visibility of the traffic layers:

Physical links Traffic flows



Choose your attack

Start a Distributed Denial of Service attack from all upstream ISP networks:

UDP DRAS

Start a specific attack originating from one of the upstream ISP networks:

Origin: e2.edge2.as400

CPU utilization Password attack

Normal operation

Object information

e2.edge2.as400

EC2#workerNobeID uva-nl-w1

COMPUTE#DISKIMAGE 1e81f761-db3b-4e3b-8ae3-2b4f60da0185#img-router COMPUTE#SPECIFICCE exogeni#XOSmall

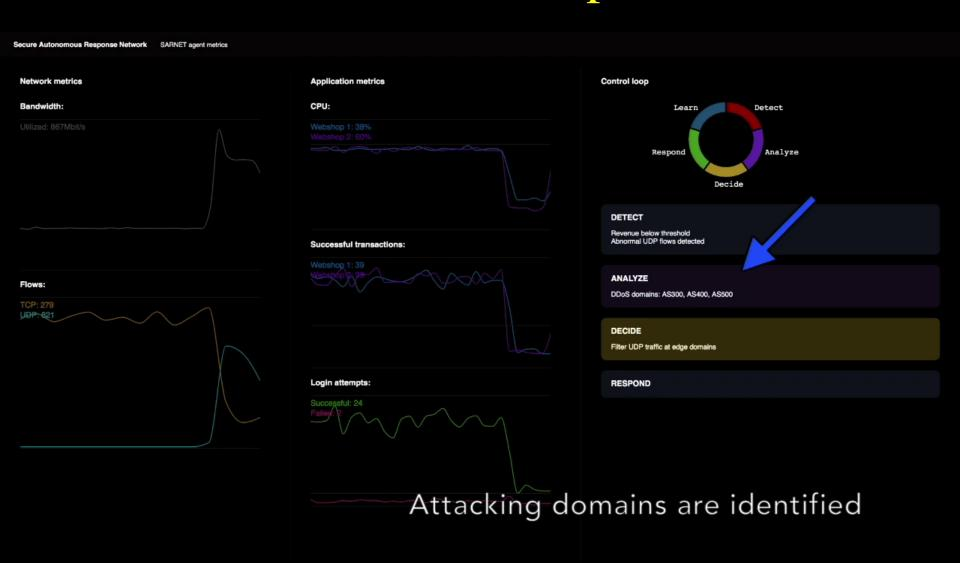
REQUEST#INDOMAIN uvanlvmsite.rdf#uvanlvmsite/Domain/vm CPU-PCT 17

Edge domains flood

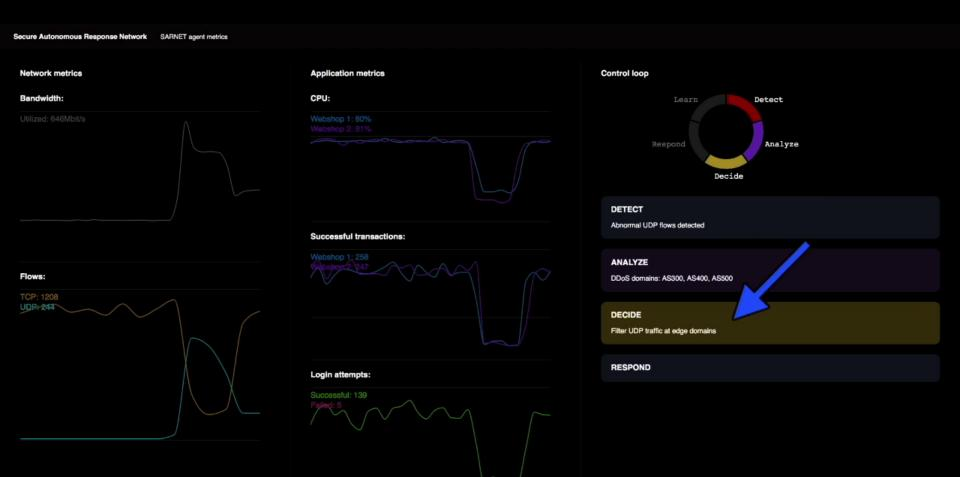
the network with UDP traffic



SC16 DEMO SARNET Operational Level



SC16 DEMO SARNET Operational Level



Flow filters are installed at the network edge

SC16 DEMO SARNET Operational Level



SARNET demo

Control loop delay:



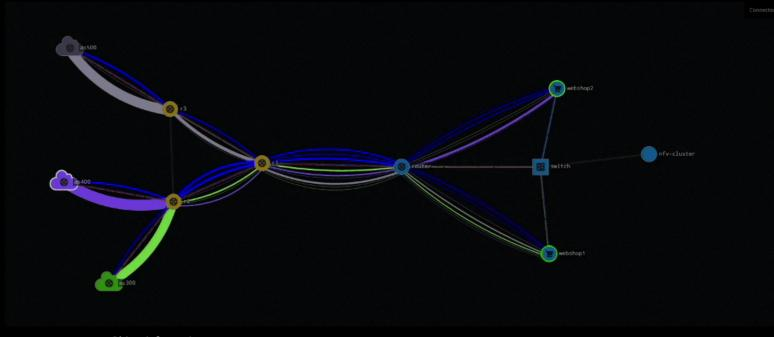
By using SDN and containerized NFV, the SARNET agent can resolve network and application level attacks.

From this screen, you can choose your attack and see the defensive response.

Traffic layers

Toggle the visibility of the traffic layers:

Physical links Traffic flows



Choose your attack

Start a Distributed Denial of Service attack from all upstream ISP networks:

UDP DRAS

Start a specific attack originating from one of the upstream ISP networks:

Origin: e2.edge2.as400

CPU utilization Password attack

Normal operation

Object information

e2.edge2.as400

compute#specificCE exogeni#XOSmall ec2#workerNopeID uva-nl-w1 REQUEST#HASRESERVAT... request#Active

сомрите#bisklmage 1e81f761-db3b-4e3b-8ae3-2b4f60da0185#img-router

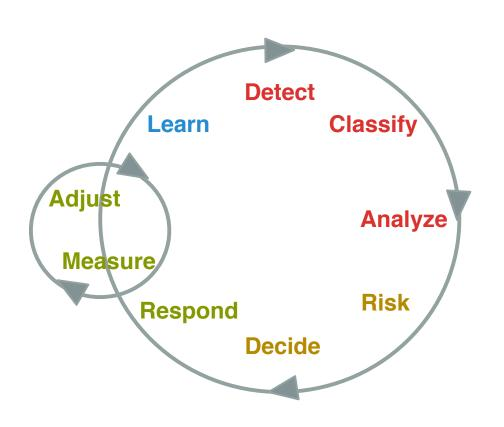
REQUEST#INDOMAIN uvanlvmsite.rdf#uvanlvmsite/Domain/vm CPU-PCT 27

Service is restored



Control loop





Detection phase: Detect,

Classify, Analyze

Decision phase:

Risk, Decide

Response phase:

Respond, Adjust,

Measure

Learn phase: Learn (with

input form other phases)

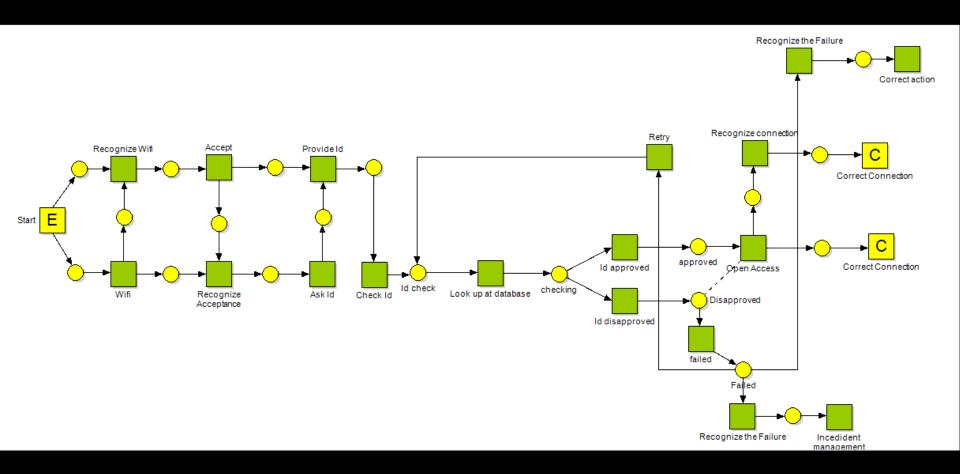
Agent Based Modelling Framework

	Main component
Signal layer	Message / Act
Action layer	Action / Activity
Intentional layer	Intention
Motivational layer	Motive

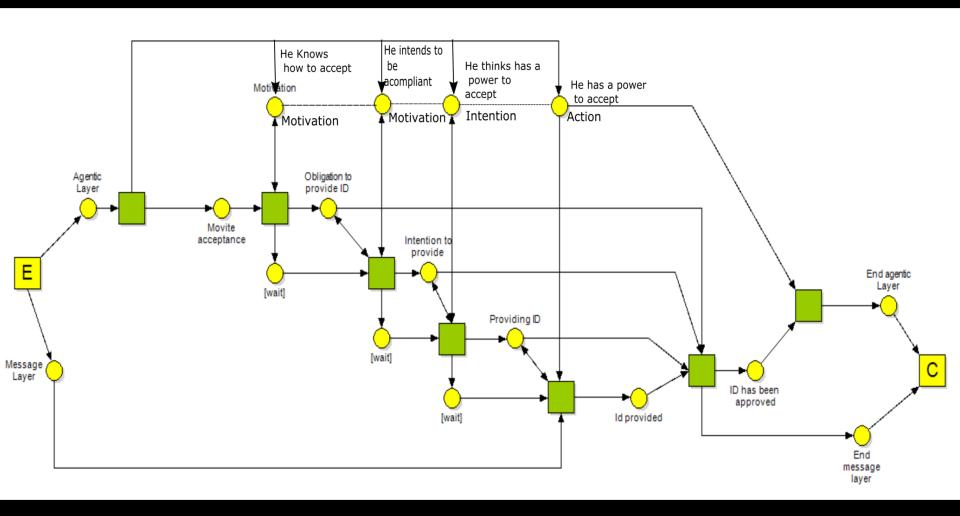
In our model, we refer to four layers of components:

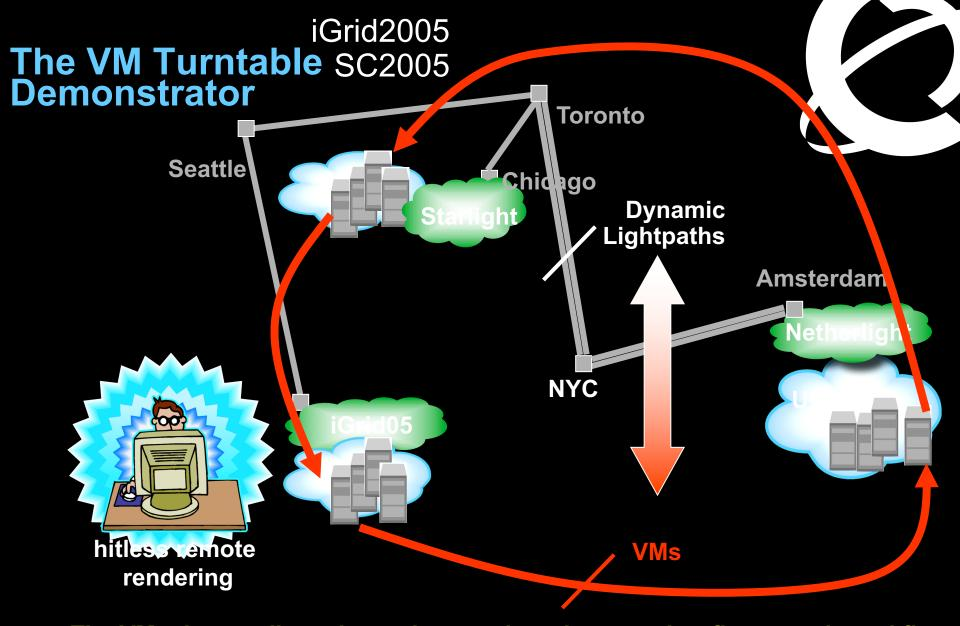
- ➤ the signal layer— describes acts, side-effects and failures showing outcomes of actions in a topology.
- the action layer—actions: performances that bring a certain result,
- ➤ the intentional layer—intentions: commitments to actions, or to build up intentions,
- > the motivational layer—motives: events triggering the creation of intentions.

Simplified Eduroam case at signalling layer



Describing Intentions, Motivations and Actions





The VMs that are live-migrated run an iterative search-refine-search workflow against data stored in different databases at the various locations. A user in San Diego gets hitless rendering of search progress as VMs spin around

Experiment outcomes Note, this was in 2005



We have demonstrated seamless, live migration of VMs over MAN/WAN

For this, we have realized a network service that

Exhibits predictable behavior; tracks endpoints

Flex bandwidth upon request by credited applications

Doesn't require peak provisioning of network resources

Pipelining bounds the downtime in spite of high RTTs

San Diego – Amsterdam, 1GE, RTT = 200 msec, downtime <= 1 sec

Back to back, 1GE, RTT = 0.2-0.5 msec, downtime = ~0.2 sec*

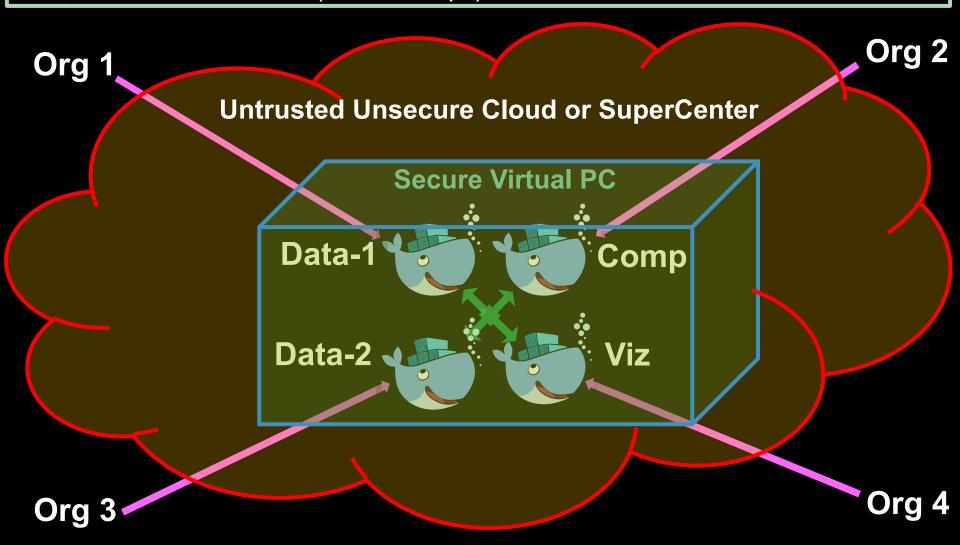
*Clark et al. NSDI 05 paper. Different workloads

VM + Lightpaths across MAN/WAN are deemed a powerful and general alternative to RPC, GRAM approaches

We believe it's a representative instance of active cpu+data+net orchestration

Secure Policy Enforced Data Processing

- - Bringing data and processing software from competing organisations together for common goal
 - Docker with encryption, policy engine, certs/keys, blockchain and secure networking
 - Data Docker (virtual encryped hard drive)
 - Compute Docker (protected application, signed algorithms)
 - Visualization Docker (to visualize output)



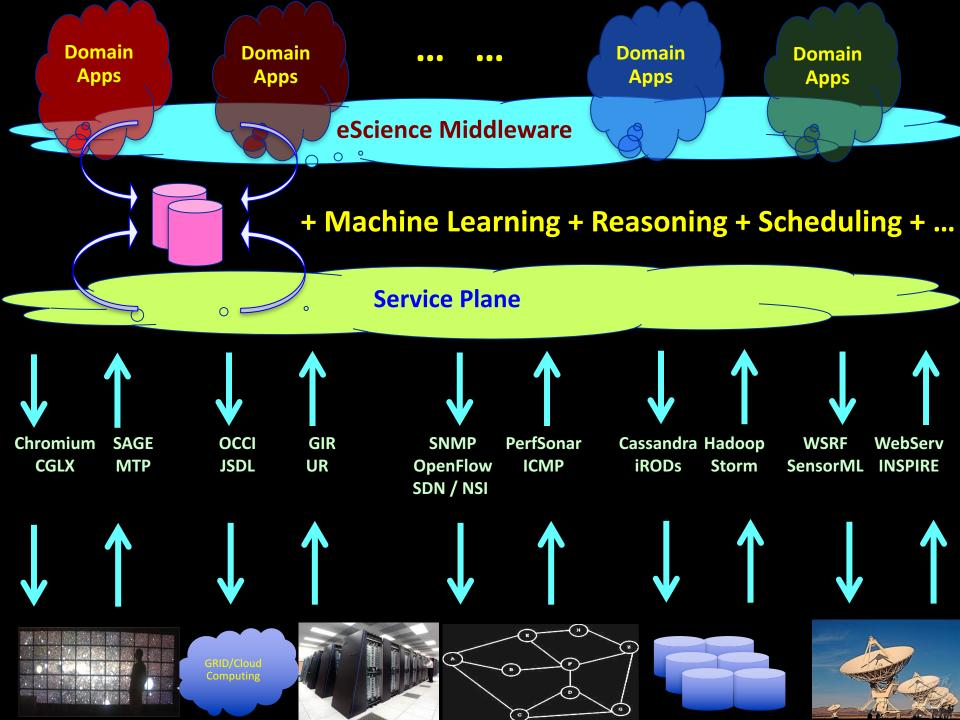


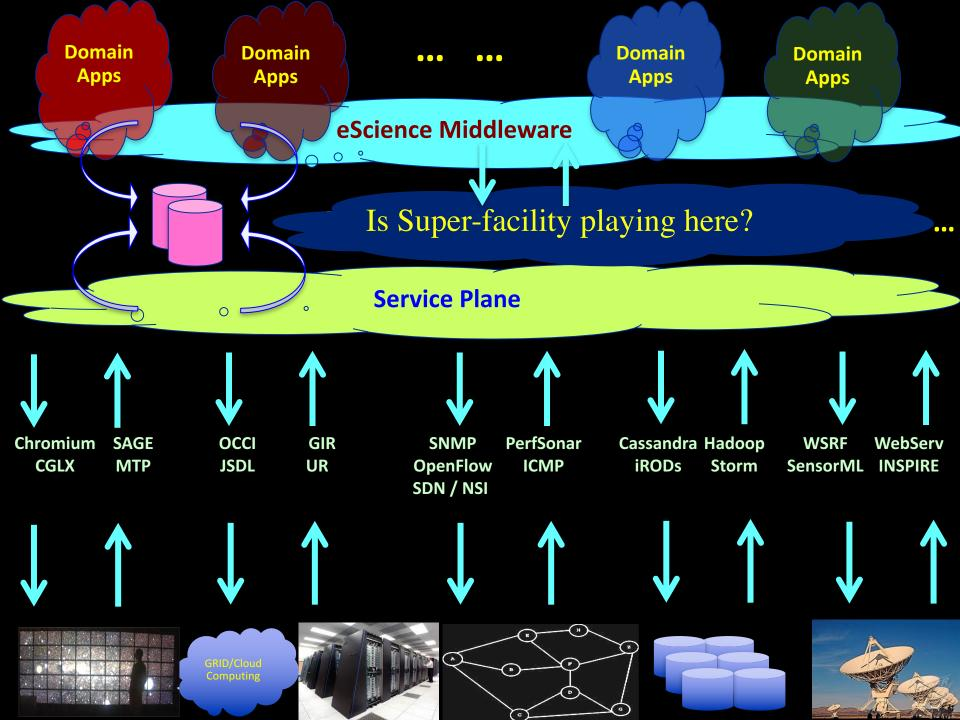
I want to



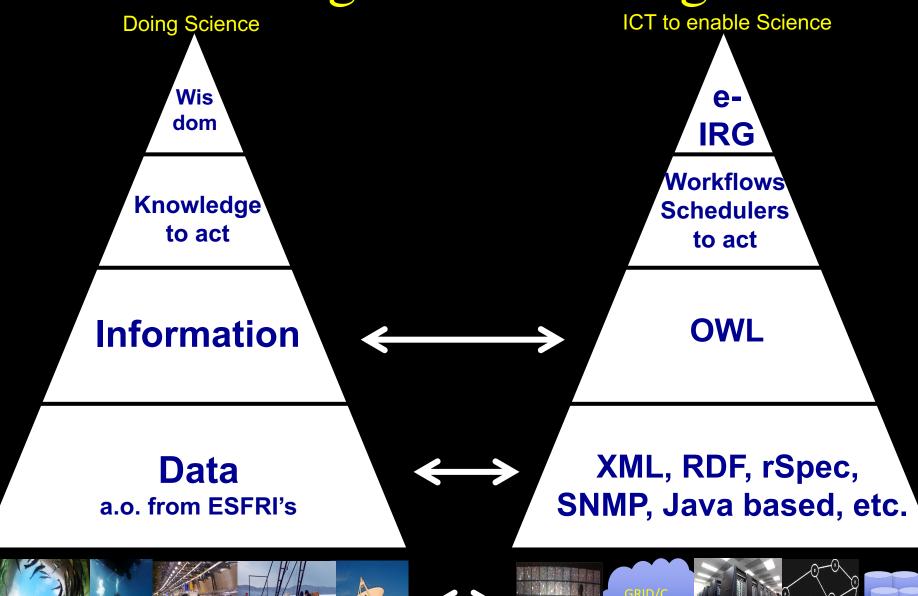
"Show Big Bug Bunny in 4K on my Tiled Display using green Infrastructure"

- Big Bugs Bunny can be on multiple servers on the Internet.
- Movie may need processing / recoding to get to 4K for Tiled Display.
- Needs deterministic Green infrastructure for Quality of Experience.
- Consumer / Scientist does not want to know the underlying details.
 - → His refrigerator also just works!





The Big Data Challenge



The Big Data Challenge Doing Science Coientists live benefit



MAGIC DATA CARPET

curation - description - trust - security - policy - integrity

Information



OWL

Data

a.o. from ESFRI's



XML, RDF, rSpec, SNMP, Java based, etc.



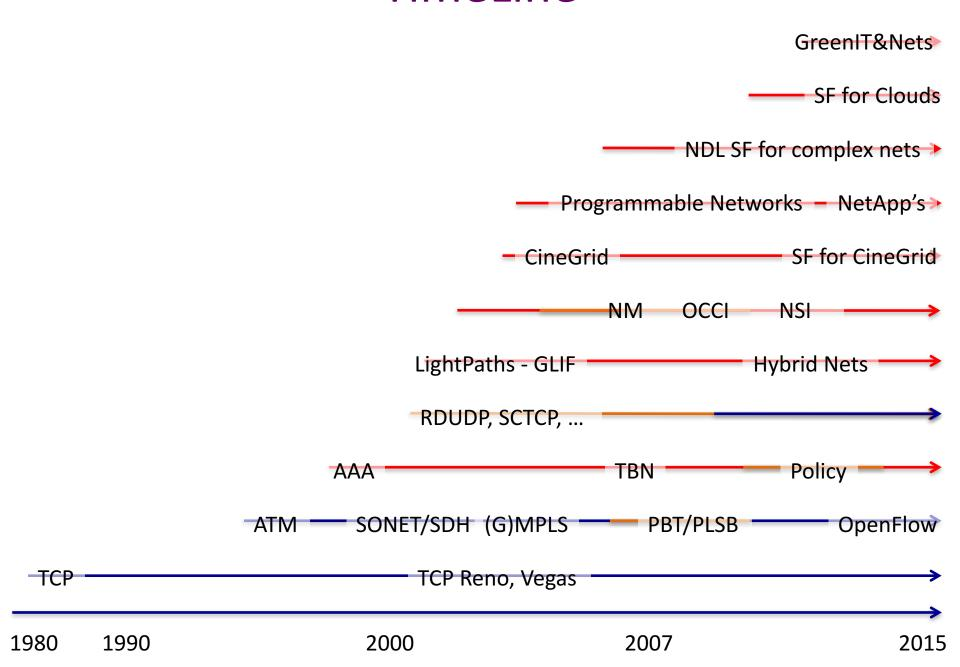




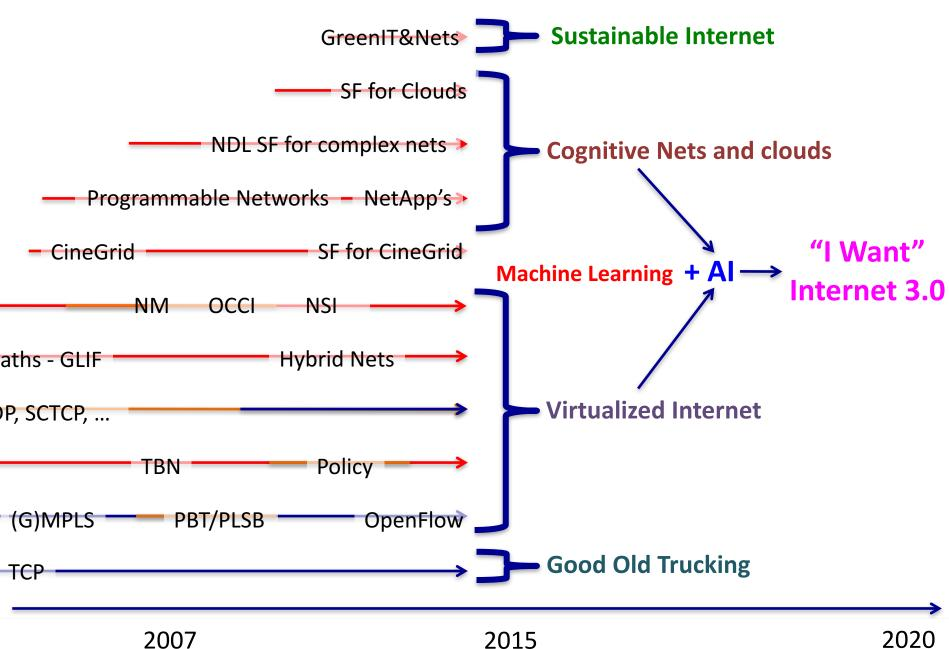




TimeLine

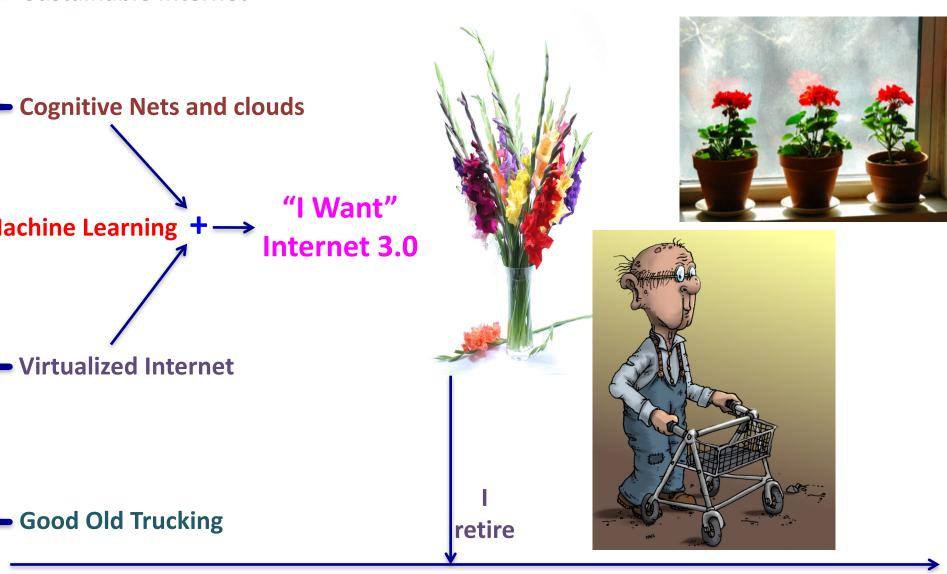






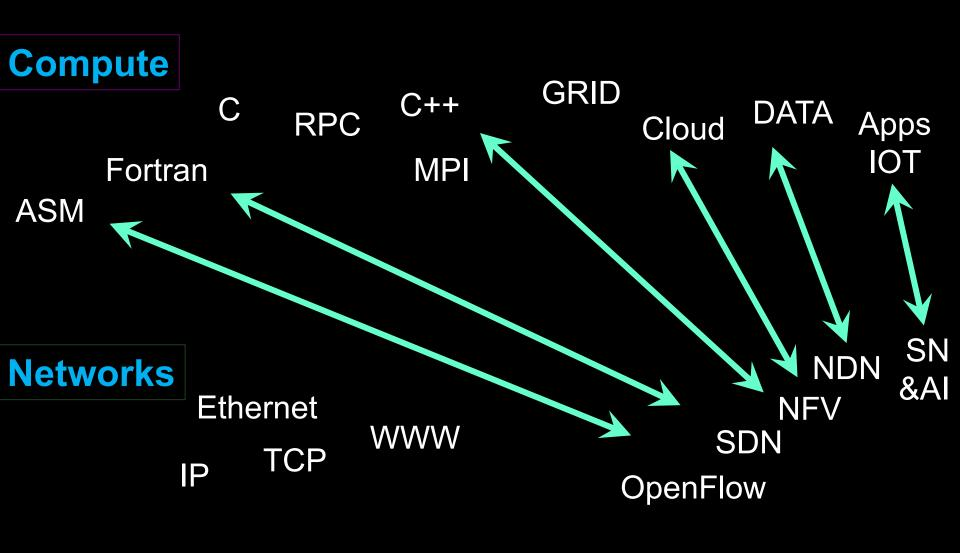
TimeLine

Sustainable Internet



2020 2040

TimeLine



1950 1960 1970 1980 1990 2000 2005 2007 2010 2015 2018

What has AI to do with the Dutch National Science quiz 2013?

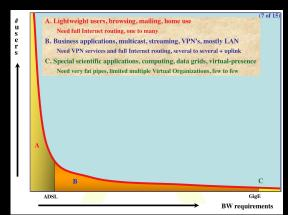
- Q13: For an illness that 1 out of 1000 people suffer, a 99% accurate test is developed. You are tested with that method and found bearer of the illness. What is the probability that you really have the specific illness?
- Choose: [A: 99%, B: 50%, C: 9%]
- Answer C: because you are in the set of true and false positives!
- Suppose the accuracy of PRISM, Tempora, Xkeyscore, etc. is 99% and 1 out of 100000 of the subjects are indeed terrorists
- False positives among 100k ... ~1000!
- Send in the drones: http://www.businessinsider.com/nsa-cia-drone-program-2013-10?international=true&r=US&IR=T





Areas of research

- Each domain its own AI on networks.
 - Multiple AI's fighting on my behalf?
- A-B-C slide
 - Where makes what AI sense?
- Many layers of complexity and abstraction.
 - Can AI help to understand and debug?
 - Can it explicitly understand? Reveal a model?
- Probabilities are badly understood in AI
 - How to deal with false positives?
 - Ethical issues?
 - Trust issues?
 - Intention issues?



Critical notes

- We created complexity
- Huge number of actors (devices)
- Millions of lines of codes
- We have shrinking trust in the Internet
- Let's throw in another hunderd-thousend lines of code! Good luck...
- Complexity encapsulation
- Do we have enough information for RL ML?
- Do we understand what the Machine needs to learn?

The constant factor in our field is Change!

The 50 years it took Physicists to find one particle, the Higgs, we came from:

Assembler, Fortran, Unix, c, SmallTalk, DECnet, TCP/IP, c++, Internet, WWW, Semantic Web, Photonic networks, Google, grid, cloud, Data^3, App, AI

to:

DDOS attacks destroying Banks and Bitcoins.

Conclusion:

Need for Safe, Smart, Resilient, Sustainable Infrastructure.