Smart Cyber Infrastructure for Big Data Processing Paola Grosso & Cees de Laat














From King's Dutch Academy of Sciences The Dutch Research Agenda

"Information technology (IT) now permeates all aspects of public, commercial, social, and personal life. bank cards, satnav, and weather radar... IT has become completely indispensable."

"But to guarantee the reliability and quality of constantly bigger and more complicated IT, we will need to find answers to some fundamental questions!"



Reduction of Complexity by Integration

By combining services such as telephony, television, data, and computing capacity within a single network, we can cut down on complexity, energy consumption and maintenance.

- How can we describe and analyze complex information systems effectively?
- How can we specify and measure the quality and reliability of a system?
- How can we combine various different systems?
- How can we design systems in which separate processors can co-operate efficiently via mutual network connections within a much larger whole?
- Can we design information systems that can diagnose their own malfunctions and perhaps even repair them?
- How can we specify, predict, and measure system performance as effectively as possible?

SNE addresses a.o. the highlighted questions!



- Capacity
- Capability
- Security
- Sustainability
- Resilience



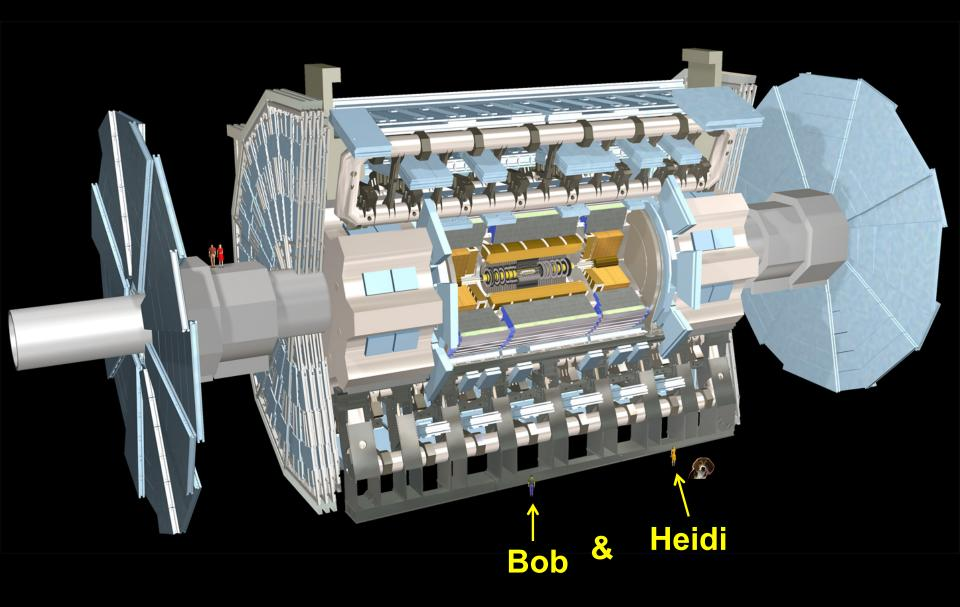
- Capacity
 - Bandwidth on demand, QoS, architectures, photonics, performance
- Capability
 - Programmability, virtualization, complexity, semantics, workflows
- Security
 - Anonymity, integrity of data in distributed data processing
- Sustainability
 - Greening infrastructure, awareness
- Resilience
 - Systems under attack, failures, disasters



- Capacity
 - Bandwidth on demand, QoS, architectures, photonics, performance
- Capability
 - Programmability, virtualization, complexity, semantics, workflows
- Security
 - Anonymity, integrity of data in distributed data processing
- Sustainability
 - Greening infrastructure, awareness
- Resilience
 - Systems under attack, failures, disasters

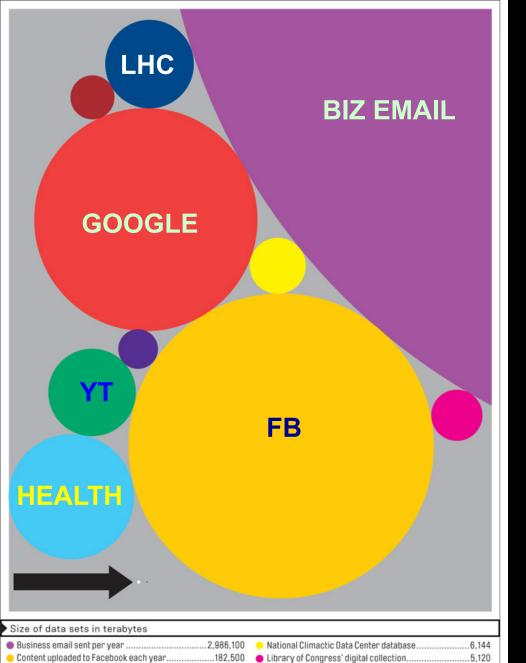


ATLAS detector @ CERN Geneve



What Happens in an Internet Minute?





US Census Bureau data......3,789

Nasdag stock market database3.072

○ Tweets sent in 2012......19

● Contents of every print issue of WIRED1.26

Google's search index97,656

Kaiser Permanente's digital health records 30,720

Large Hadron Collider's annual data output 15,360

There is always bigger fish

... more data!



Internet developments





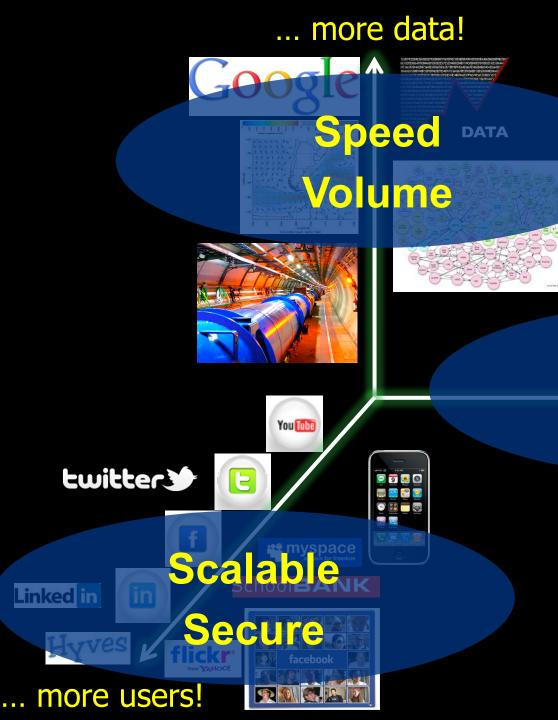
... more realtime!











Internet developments

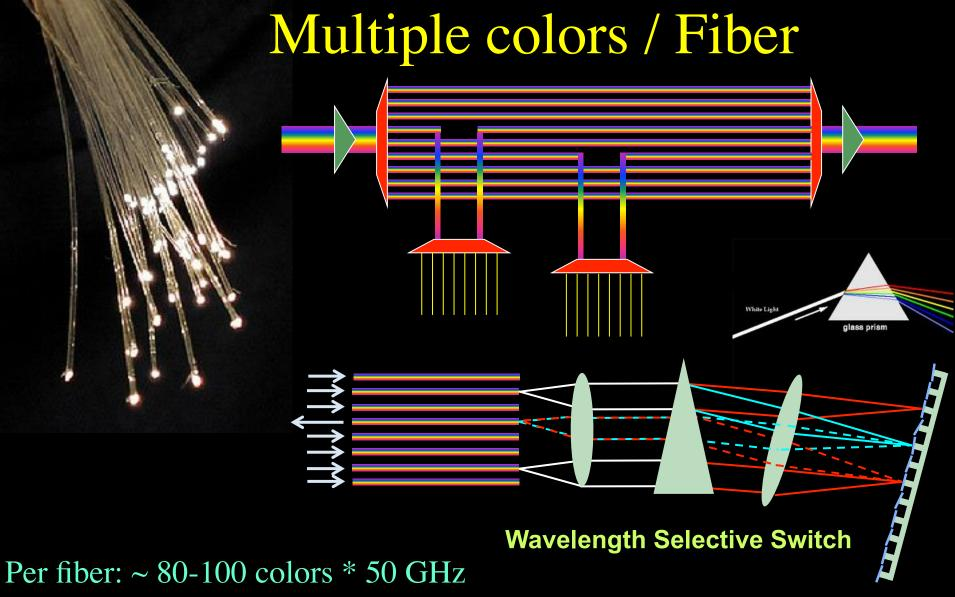


Real-timere realtime!









Per color: 10 - 40 - 100 Gbit/s

BW * Distance $\sim 2*10^{17}$ bm/s


New: Hollow Fiber!

→ less RTT!



Wireless Networks



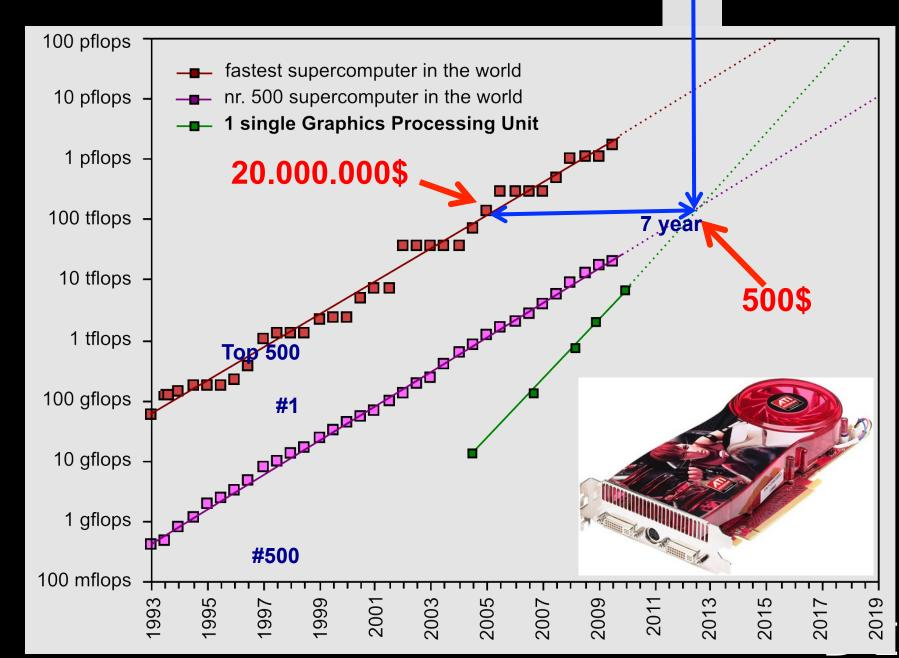


COPYRIGHT: MORTEN INGEMANN

protocol LAN due to the easy comparison and convenience in the **digital home**. While consumer PC products has just started to migrate to a much higher bandwidth of 802.11n wireless LAN now working on next-generation standard definition is already in progress.



GPU cards are distruptive!



Reliable and Safe!

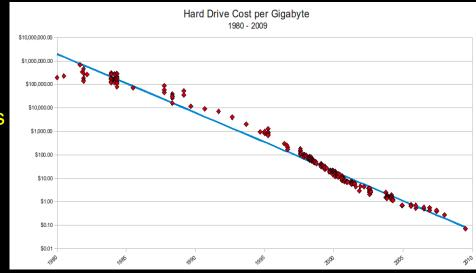
This omnipresence of IT makes us not only strong but also vulnerable.

A virus, a hacker, or a system failure can instantly send digital

shockwaves around the world.

The hardware and software that allow all our systems to operate is becoming bigger and more complex all the time, and the capacity of networks and data storage is increasing by leaps and bounds.





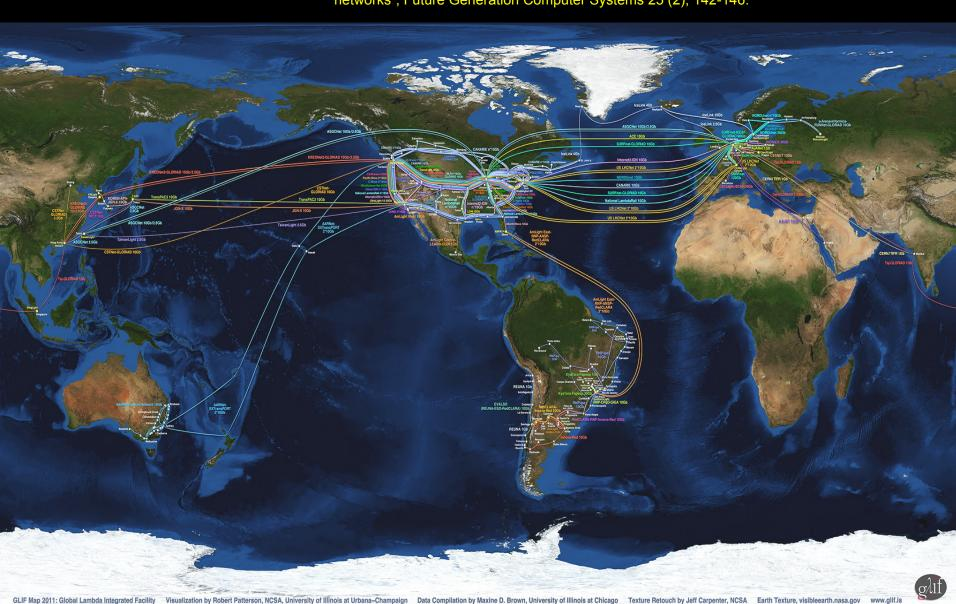
We will soon reach the limits of what is currently feasible and controllable.






The GLIF – LightPaths around the World

F Dijkstra, J van der Ham, P Grosso, C de Laat, "A path finding implementation for multi-layer networks", Future Generation Computer Systems 25 (2), 142-146.



ExoGeni @ OpenLab - UvA

Installed and up June 3th 2013



TNC2013 DEMOS JUNE, 2013

DEMO	TITLE	OWNER	AFFILIATIO	N E-MAIL	A-SIDE	Z-SIDE	PORTS(S) MAN LAN	PORTS(S) TNC2013	DETAILS
1	Big data transfers with multipathing, OpenFlow and MPTCP	Ronald van der Pol	SURFnet	ronald.vanderpol@surfnet.nl	TNC/MECC, Maastricht NL	Chicago, IL	Existing 100G link between internet2 and ESnet	2x40GE (Juniper)+ 2x10GE (OME6500)	In this demonstration we show how multipathing. Openflow and Multipath TDP (MPTCP) can help in large file handles between date centers (Multitude and Ohicago). An Openflow agalestion provisions regifie pump and the center of
2	Visualize 100G traffic	Inder Monga	ESnet	imonga@es.net					Using an SHMP feed from the Juniper switch at TNC2013 and/or Brocade AL25 node in MANLAN, this demo would visualize the total traffic on the link, of all demos aggregated. The network diagram will show the transactantic topology and some of the demo topologies.
3	How many modern servers can fill a 100Gbps Transatlantic Circuit?	Inder Monga	ESnet	imonga@es.net	Chicago, III	TNC showfloor	1x 100GE	8x 10GE	In this demonstration, we show that with the proper busing and tool, only 2 hosts on each continent can generate almost 800pps of selfs. Each server has 4 NO NOS connected to a 400 virtual cross, and has perform soming to generate traffic. Each in new "port" in horizing the reasourement tout, all in beta, combines the best features from other tools such as iperf, nutrice, and netgers. See https://ny.es.net/demos/trc200/
4	First European ExoGENI at Work	Jeroen van der Ham	UvA	vdham@uva.nl	RENCI, NC	UvA, Amsterdam, NL	1x 10GE	1x 10GE	The ExoGEN racks at RENCI and UnA will be interconnected over a 100 sipe and be on continuously, showing GENI connectivity between Ansterdam and the rest of the GENI nodes in the USA.
5	Up and down North Atlantic @ 100G	Michael Enrico	DANTE	michael.enrico@dante.net	TNC showfloor	TNC showfloor	1x 100GE	1x 100GE	The DANTE YOOE test set will be placed at the TNC2013 showfloor and connected to the Juniper at 1000. When this demo is unning a loop @ MAN LAY's Breade switch will ensure that the traffic sent to MAN Lat inclums to the showfloor. On display is the throughput and RTT (to show the bruffic traveled the Allastic twice)

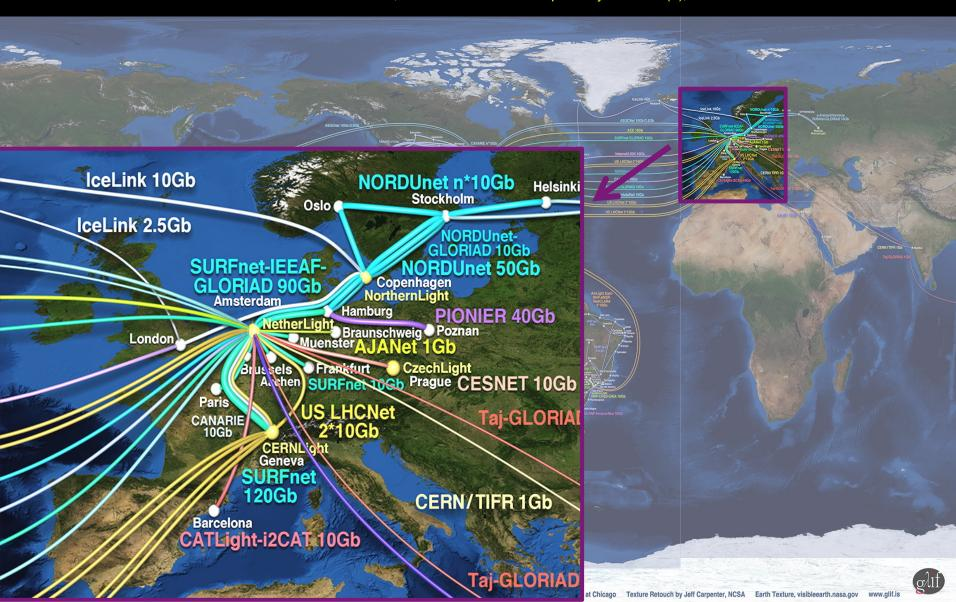


Connected via the new 100 Gb/s transatlantic To US-GENI



Amsterdam is a major hub in The GLIF

F Dijkstra, J van der Ham, P Grosso, C de Laat, "A path finding implementation for multi-layer networks", Future Generation Computer Systems 25 (2), 142-146.



Alien light From idea to realisation!



40Gb/s alien wavelength transmission via a multi-vendor 10Gb/s DWDM infrastructure



Alien wavelength advantages

- Direct connection of customer equipment^[1]
- Avoid OEO regeneration → power savings
- Faster time to service^[2] → time savings
- Support of different modulation formats[3]
- → extend network lifetime

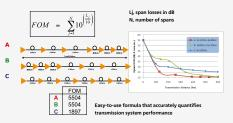
Alien wavelength challenges

- Complex end-to-end optical path engineering in terms of linear (i.e. OSNR, dispersion) and non-linear (FWM, SPM, XPM, Raman) transmission effects for different modulation formats.
- Complex interoperability testing.
- End-to-end monitoring, fault isolation and resolution.
- End-to-end service activation.

In this demonstration we will investigate the performance of a 40Gb/s PM-QPSK alien wavelength installed on a 10Gb/s DWDM infrastructure.

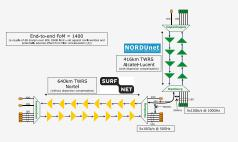
New method to present fiber link quality, FoM (Figure of Marit)

In order to quantify optical link grade, we propose a new method of representing system quality: the FOM (Figure of Merit) for concatenated fiber spans.



Transmission system setup

JOINT SURFnet/NORDUnet 40Gb/s PM-QPSK alien wavelength DEMONSTRATION.



Test results



Error-free transmission for 23 hours 17 minutes → BER < 3.0.10-16

Conclusions

- We have investigated experimentally the all-optical transmission of a 40Gb/s PM-QPSK alien wavelength via a concatenated native and third party DWDM system that both were carrying live 10Gb/s wavelengths.
- The end-to-end transmission system consisted of 1056 km of TWRS (TrueWave Reduced Slope) transmission fiber
- We demonstrated error-free transmission (i.e. BER below 10-15) during a 23 hour period.
- More detailed system performance analysis will be presented in an upcoming paper.










REFERENCES

[1] "OPENATIONAL SULTIONS FOR AN OPEN DIVIDING LYER", O. LEBS LEE 1 AL, OFC. 2009 | [2] "AIR LOP! (LAEL HARDOVER) SERVICES", BARBANEA SINGH, OFCUS [3] "OPEN SANINGS OF ALL-OPTICAL CORE NETWORKS", ANDREW LORD AND CARE HEIGHER, FOR COCCOUNTS | [4] NORTHELSURPRET INTERNAL COMMUNICATION WE ARE GRATEFUL TO NOBIONET FOR PROVIDING US WITH BANDWIDTH ON THEIR DWOM LINK FOR THIS EXPERIMENT AND ALSO FOR THEIR SUPPORT AND ASSISTANCE DURING THE EXPERIMENTS. WE ALSO ACKNOWLEDGE TELINOUS AND NORTHEL FOR THEIR INTERNATION WORK AND SIGNULATIONS UPPORTED.

Alien light From idea to realisation!



40Gb/s alien wavelength transmission via a multi-vendor 10Gb/s DWDM infrastructure



Alien wavelength advantages

- Direct connection of customer equipment^[1]
- Avoid OEO regeneration → power savings
- Faster time to service^[2] → time savings
- Support of different modulation formats[3]
- → extend network lifetime

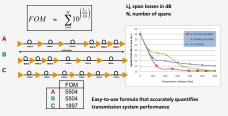
Alien wavelength challenges

- Complex end-to-end optical path engineering in terms of linear (i.e. OSNR, dispersion) and non-linear (FWM, SPM, XPM, Raman) transmission effects for different modulation formats.
- Complex interoperability testing.
- End-to-end monitoring, fault isolation and resolution.
- End-to-end service activation.

In this demonstration we will investigate the performance of a 40Gb/s PM-QPSK alien wavelength installed on a 10Gb/s DWDM infrastructure.

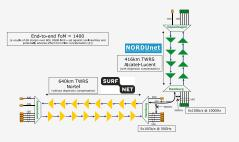
New method to present fiber link quality, FoM (Figure of Marit)

In order to quantify optical link grade, we propose a new method of representing system quality: the FOM (Figure of Merit) for concatenated fiber spans.



Transmission system setup

JOINT SURFnet/NORDUnet 40Gb/s PM-QPSK alien wavelength DEMONSTRATION.



Test results



Frror-free transmission for 23 hours 17 minutes → BER < 3.0.10-16

Conclusions

- We have investigated experimentally the all-optical transmission of a 40Gb/s PM-QPSK alien wavelength via a concatenated native and third party DWDM system that both were carrying live 10Gb/s wavelengths.
- The end-to-end transmission system consisted of 1056 km of TWRS (TrueWave Reduced Slope) transmission fiber
- We demonstrated error-free transmission (i.e. BER below 10-15) during a 23 hour period.
- More detailed system performance analysis will be presented in an upcoming paper.









REFERENCES

[3] "OPEX SAVINGES OF ALL-OPTICAL ORGEN ETWORKS," CEREINE LET AL, OF CAUSE 11, [2] "A LET OFF (IT ALL HEARDS OFF SERVICES," BARBARKA E. SHENELE SERVICES, THE ALL HEARDS OFF SERVICES, SER

- Capacity
 - Bandwidth on demand, QoS, architectures, photonics, performance
- Capability
 - Programmability, virtualization, complexity, semantics, workflows
- Security
 - Anonymity, integrity of data in distributed data processing
- Sustainability
 - Greening infrastructure, awareness
- Resilience
 - Systems under attack, failures, disasters



INDL



An effort started in 2010 (in parallel with our involvement in the FP7 projects Geysers and NOVI).

The goal was to capture the concept of virtualization in <u>computing</u> <u>infrastructures</u> and to describe the storage and computing capabilities of the resources.

A key feature is the decoupling of virtualization, connectivity and functionalities.

It is built upon the NML ontology.

It uses the nml:node concept as basic entity to describe resources in computing infrastructures.

It can be used as:

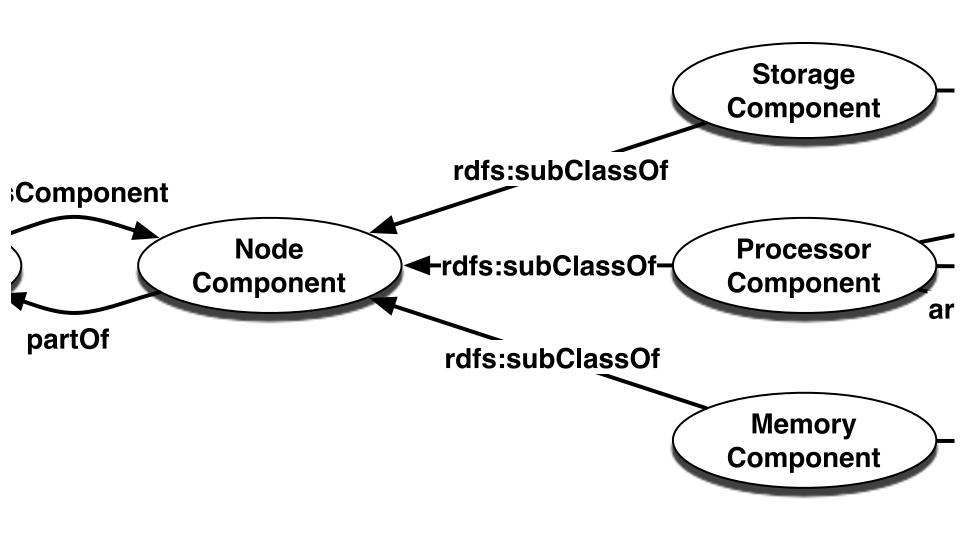
- a stand-alone model (i.e. without any network descriptions),
- in combination with NML by importing the NML ontology into the INDL definition.







Node components

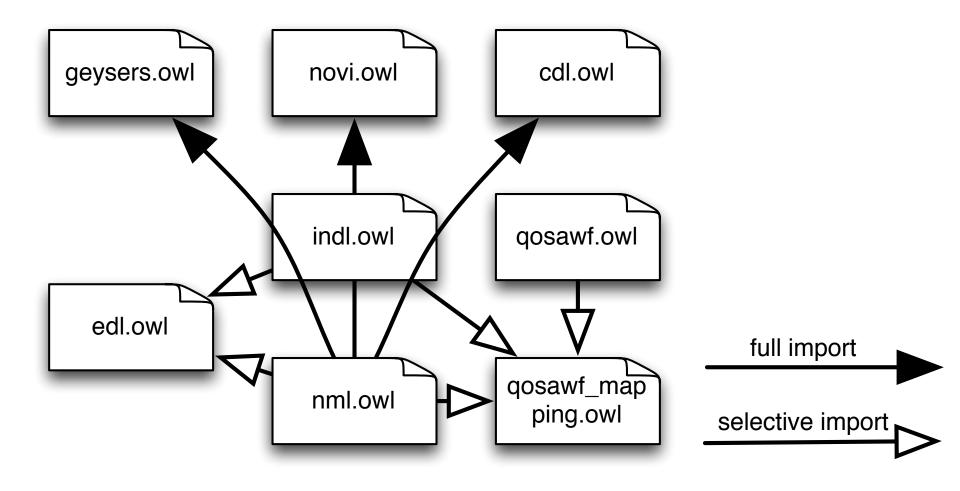








Our connecting models

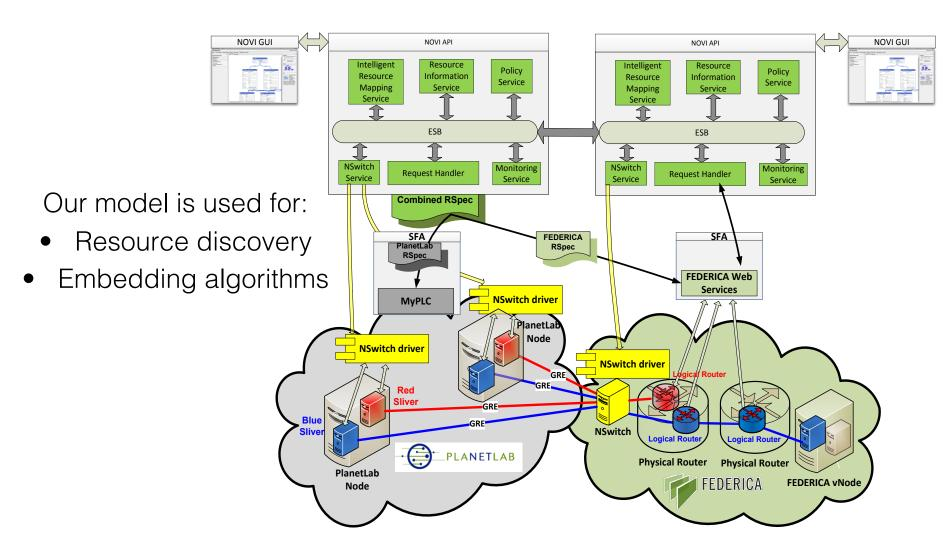








NOVI Federation



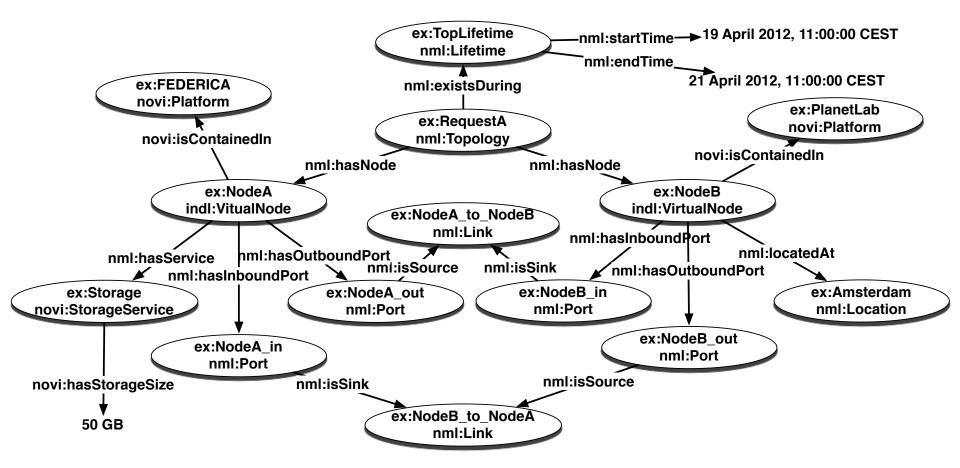






INDL use in NOVI

Two nodes in the NOVI federation:



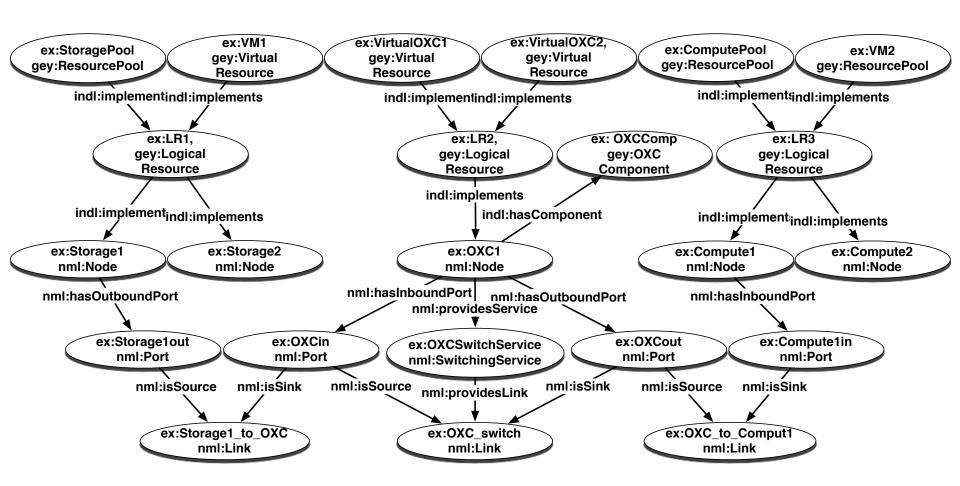




INDL in Geysers



The virtualization model:



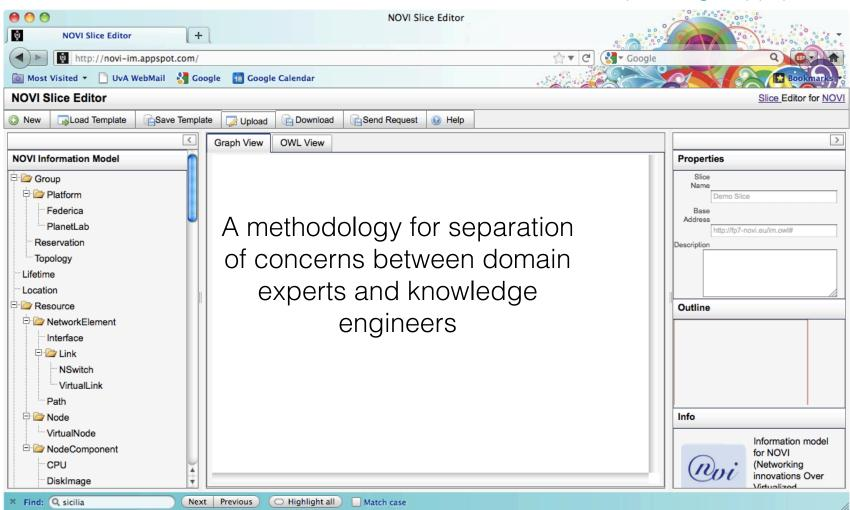






The OIntEd editor

http://indl-gui.appspot.com/







NML and NSI



NML - Network Markup Language and NSI – Network Service Interface

within the OGF.

See: "Network Markup Language Base Schema version 1"

The Network Markup Language purpose is to create a functional description of <u>multi-layer</u> and <u>multi-domain</u> networks.

It can be used for <u>aggregated</u> or <u>abstracted</u> topologies.

Under development: the Network Service Interface Topology Extensions (Draft OGF Standard)

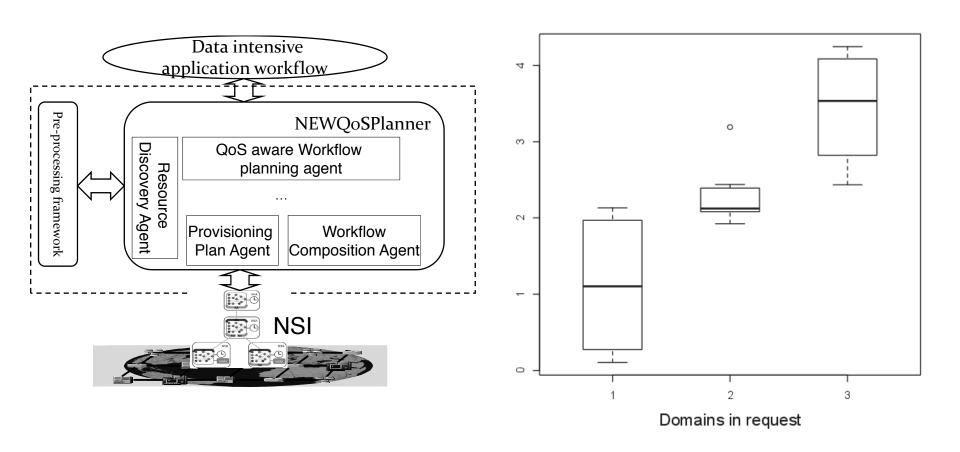






NewQOSPlanner

The NSI – Network Service Interface – creates on the fly connections between domains.



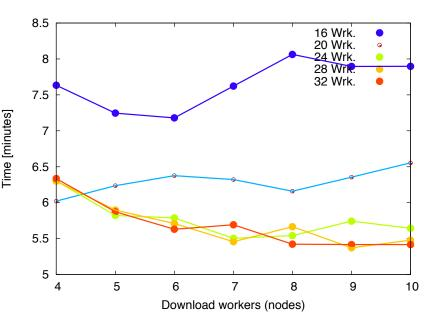


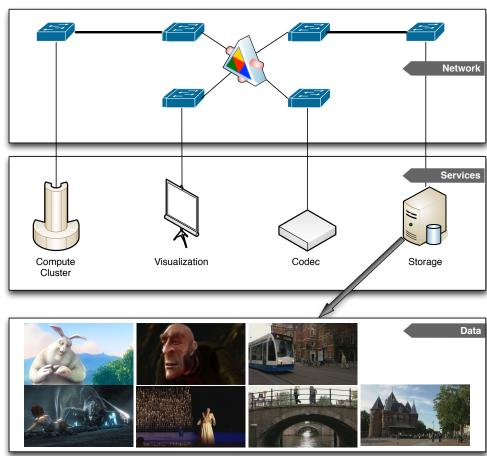




HyperFlow

Encoding times improve as the end nodes are connected via dynamic lightpaths



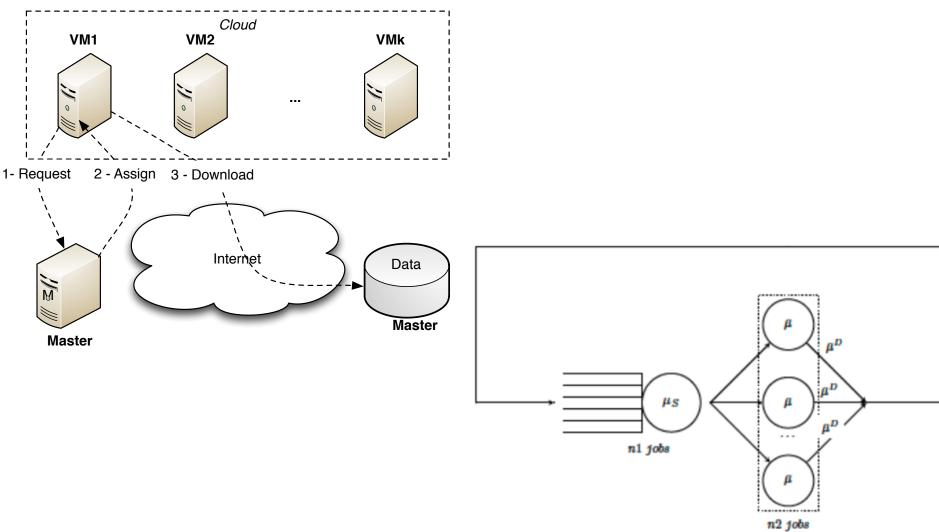








A queuing model approach







Pareto fronts



ImageMagick:Exec

ImageMagick:MVA

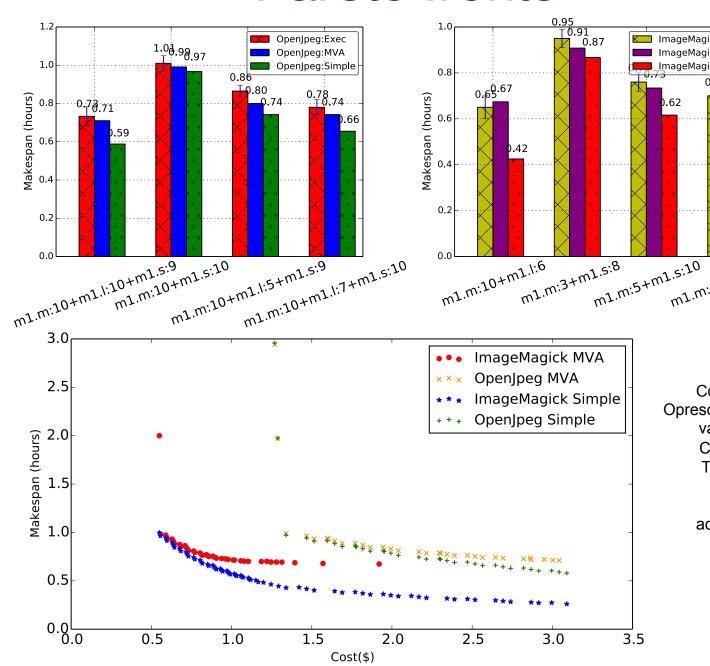
b.62

ImageMagick:Simple

0.70.70

m1.m:10+m1.s:5

53



Cosmin Dumitru, Ana-Maria Oprescu, Miroslav Zivkovic, Rob van der Mei, Paola Grosso, Cees de Laat, "A Queueing Theory Approach to Pareto Optimal Bags-of-Tasks Scheduling on Clouds", accepted for Euro-Par 2014






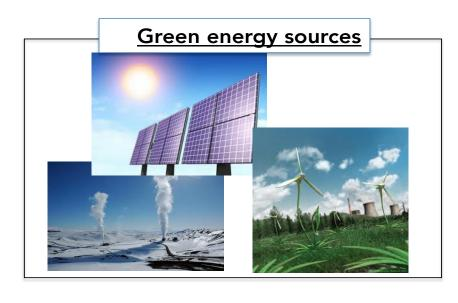
- Capacity
 - Bandwidth on demand, QoS, architectures, photonics, performance
- Capability
 - Programmability, virtualization, complexity, semantics, workflows
- Security
 - Anonymity, integrity of data in distributed data processing
- Sustainability
 - Greening infrastructure, awareness
- Resilience
 - Systems under attack, failures, disasters




Green scheduling








CO₂ footprint; Energy needed and lost





Bits to energy

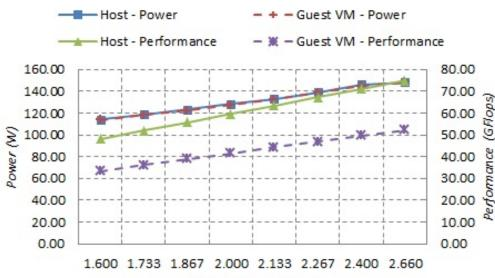
Energy to bits



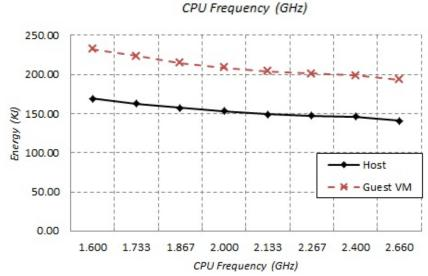


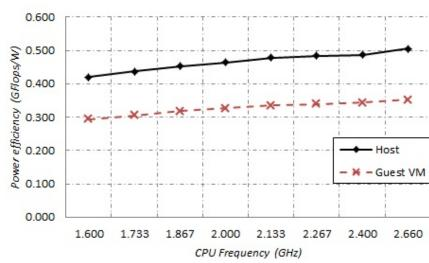


Energy saving in clouds



Quantifying the energy performance of VMs is the first step toward energy-aware job scheduling.



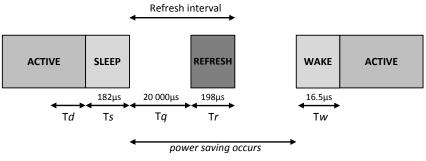


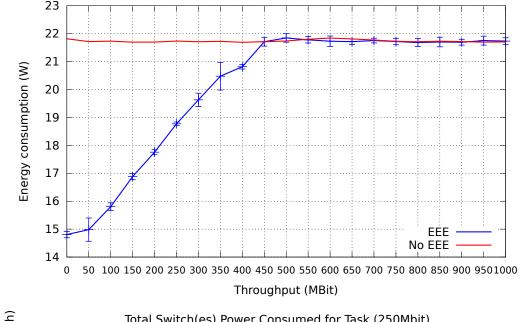


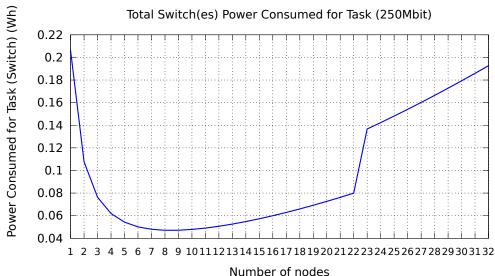


Energy Efficient Ethernet (802.3az)

Power savings techniques in hardware can be leveraged in architecturing communication patterns in data centra







D. Pavlov and J. Soert and P. Grosso and Z. Zhao and K. van der Veldt and H. Zhu and C.de Laat

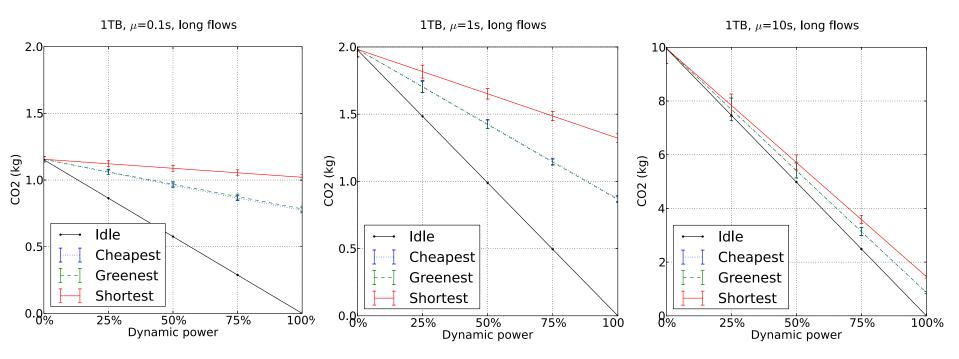
Towards energy efficient data intensive computing using IEEE 802.3az In: DISCS 2012 workshop - Nov 2012

Swith(es) Power Consumption -

Networks and CO2



- Take a network (Esnet, working on using SURFnet data)
- Define the traffic model running on it
- Use the energy monitoring information and energy costs data
- Compare path selection strategies: shortest, cheapest and greenest



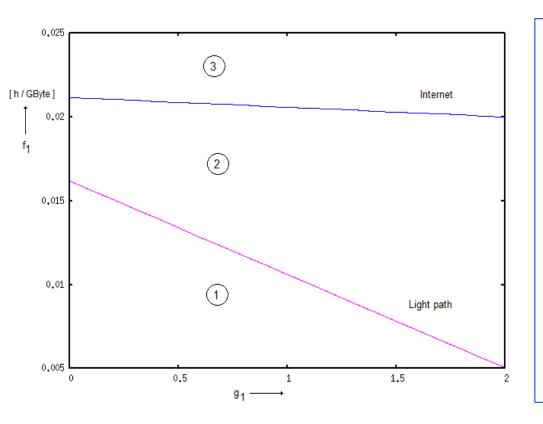
"A motivation for carbon aware path provisioning for NRENs" (submitted to eEnergy2014)





Results





In region 1 the task should be performed locally, independently of the type of transport network.

In region 2 the task can be performed remotely provided that the connection is a light path.

In region 3 the task should be done remotely for both types of transport networks.

Given different network paths we can identify decision boundaries as function of the task complexity.





ECO-Scheduling



The constant factor in our field is Change!

The 50 years it took Physicists to find one particle, the Higgs, we came from:

Assembler, Fortran, COBOL, VM, RSX11, Unix, c, Pascal, SmallTalk, DECnet, VMS, TCP/IP, c++, Internet, WWW, ATM, Semantic Web, Photonic networks, Google, Grid, Phyton, FaceBook, Twitter, Cloud, SDN, Data^3, App's to:

DDOS attacks destroying Banks and BitCoins!

Conclusion:

Need for Safe, Smart, Resilient Sustainable Infrastructure.

Questions?

Cees de Laat

Bas Terwijn

Pieter Adriaans
Yuri Demchenko

Marc MakkesRalph Koning
Leon Gommans Fahimeh Alizadeh
Cosmin Dumitru

Karst Koymans
Rob MeijerKarel van der Veldt

Rudolf StrijkersMiroslav Zivkovic

Spiros KoulouzisHao Zhu Sander Klaus

Naod Duga Jebessa Spiros Koulouzis Hao Zhu Sander Klous

Jaap van Ginkel Guido van 't Noordende Jeroen van der Ham

Mikolaj Baranowski Steven de Rooij

Ngo Tong Canh Souley Madougou Paul Klint

Adianto Wibisono Magiel Bruntink

Anna Varbanescu Marijke Kaat

Niels Sijm Hans Dijkman Gerben de Vries

Adam Belloum Arno Bakker Marian Bubak

Daniel Romao Erik-Jan Bos

Peter Bloem

http://delaat.net

http://sne.science.uva.nl

http://www.os3.nl/

http://i4dw.nl/

http://dsrc.nl/

http://sne.science.uva.nl/openlab/

http://pire.opensciencedatacloud.org

http://staff.science.uva.nl/~delaat/pire/

https://rd-alliance.org

http://envri.eu









